
MARINA RESIDENCES

Siniga Island

The Sea lives in everyone of us

MARINA RESIDENCES

at Sobha Siniya Island



The Sobha way

Sobha Realty redefines the concept of luxury residential living with a repertoire of real estate projects across UAE.

Pioneering the 'Backward Integration' model in real estate, Sobha Realty employs in-house mastery to create a unique offering of fine living that extends beyond the customer's expectations.



Sultan Oaboos Grand Mosqu

Backward Integration

The foremost backward integrated company known in the world with all the key competencies and in-house resources to deliver a project from conceptualization to completion ensuring:

Timely Delivery
Unmatched Quality



WE NOTICE THE **SMALLEST DETAILS.**

So you wont have to

Art of the detail

At Sobha, we don't exceed international building standards, we define them.




UNTOUCHED. UNDISCOVERED. UNRIVALLED.

A pristine paradise where nature flourishes in its purest form, Sobha Siniya Island captivates the soul with its untouched beauty.

A timeless sanctuary, Sobha Siniya Island invites adventurers to explore its undiscovered hidden treasures.

Each vista offers unrivalled serenity and natural majesty, where the true allure lies in its untamed charm.




ISLAND LIFE

ESSENCE OF ISLAND LIVING

Be akin with nature on Sobha Siniya Island, where velvety white sands and gently swaying trees are embraced by the refreshing sea breeze.

Picture yourself strolling barefoot on soft, white sand, as the waves compose a melody that offers an unparalleled sense of tranquillity.



ISLAND LIFE

Each day unfolds like a symphony, with the soothing sound of waves and the gentle rustling of leaves providing a sensory escape from the hustle and bustle of city life.

Discover the captivating allure of secluded beaches and serene sunsets, where the gentle lull of the waves soothes your soul and rejuvenates your spirit.



LOCATION



Sobha Siniya Island stands as one of UAE's precious natural gems waiting to be explored. The island seamlessly blends the tranquil sounds and serene views of the Arabian Gulf providing a constant reminder of nature's untouched beauty.





LOCATION

A WHOLE NEW WORLD

Sobha Siniya Island boasts diverse habitats ranging from pristine white sand beaches to lush mangroves decorated by a rich tapestry of unique wildlife including gazelles, oryx, flamingos and rare turtles.

Here, you savour a life of peaceful seclusion while remaining effortlessly connected to the exhilarating energy of UAE's city.



CONNECTIVITY EASY TO REACH, IMPOSSIBLE TO FORGET Imagine a serene island seamlessly connected to the bustling city by a magnificent 1.7 km bridge. This not only enhances accessibility for residents but also invites visitors to experience the island's enchanting beauty with ease. The bridge offers a smooth, scenic route, allowing you to transition effortlessly from the urban landscape to a tranquil paradise. Whether you're commuting for work or planning a leisurely getaway, this bridge ensures a convenient and picturesque journey, making the island an ideal destination for relaxation and adventure alike.

CONNECTIVITY

YOUR JOURNEY TO TRANQUILLITY

Enjoy seamless connectivity, with major hubs just a short drive away.

The ease of access opens a world of possibilities, from spontaneous weekend escapes to frequent visits, ensuring that the island's pristine beaches and serene atmosphere are always within reach.

Reach

Marjan Island in just 10 minutes

Sharjah in 30 minutes

Dubai in 50 minutes.



COMMUNITY

YOUR NATURAL SANCTUM

Sobha Siniya Island calls to those with a discerning taste for serenity and adventure alike. Here, lush mangroves merge seamlessly with pristine beaches, creating a sanctuary where wildlife flourishes and water activities abound.

Luxurious resorts offer a tranquil retreat, while a shopping mall offers a multitude of retail and dining experiences.


For those seeking a more elevated experience, a helipad adds a touch of convenience while an exclusive yacht club caters to maritime enthusiasts. The expansive parks and gardens provide peaceful settings for relaxation and leisure.

Together, these features create a dynamic environment for all to enjoy.



26 SOBHA SINIYA ISLAND

MARINA RESIDENCES 27



COMMUNITY

YOUR SLICE OF PARADISE

Experience a vibrant community where luxury meets leisure, offering a unique lifestyle enriched by a sense of belonging.

Sobha Siniya Island offers a harmonious blend of luxury and nature, featuring Marina residences, exquisite villas, waterfront mansions, and resorts, all set amidst picturesque landscapes.

COMMUNITY

GOLF COURSE

UNMATCHED ISLAND GOLFING

Embark on a journey of shared dreams, where friends come together on the lush expanse of an opulent golf course to strengthen bonds and create cherished memories.


Each step taken on soft blades of the lush -18hole golf course with immaculate greens where each swing is set against a backdrop of crystal-clear waters of the island turning every game into a celebration of friendship and shared experiences.



MARINA LIFE

gentle sea breeze whispers through your hair, carrying with it the tantalizing aroma of freshly baked delicacies from a nearby café.

LIFE BY THE SEA



MARINA LIFE





MOMENTS OF SHARED LAUGHTER


Around you, laughter fills the air as clinking glasses toast to friendship. Over a sumptuous meal, shared stories and stolen glances create an atmosphere of warmth and connection with your loved ones.



MARINA LIFE

A CELEBRATION OF LIFE

Beyond, luxurious yachts glide effortlessly across the glistening waves, painting a picture of elegance and adventure. Every moment feels like a celebration of life, where nature's beauty and life's finest pleasures intertwine seamlessly.



INTRODUCING



Welcome to Marina Residences at Sobha Siniya Island, a destination designed for those who dream of an extraordinary coastal lifestyle.

Surrounded by glistening lights of the bustling waterfront promenade overlooking the endless Arabian Sea, every moment becomes a cherished memory and every day, a story of a lifetime.





YOUR SEASIDE SERENITY

MARINA LIVING AT ITS FINEST

A bustling maritime haven where boat enthusiasts and coastal dwellers come together to embrace a lifestyle enriched by nautical adventures.

Along the waterfront promenade, an extravagant yacht club, Marina Residences Mall, a top-tier luxury hotel, charming cafes and fine dining restaurants truly invigorate every desire, creating a dynamic atmosphere.






AN EXCEPTIONAL LIFESTYLE

Discover a home where every moment feels uniquely yours.

Marina Residences isn't just a place to live; it's a lifestyle statement, an ode to refinement, and your gateway to an exceptional way of life.



MOTORIZED SEAWATER BODY

FLOWING LUXURY -THE MOTORIZED SEAWATER MARINA

The Marina's motorized seawater body that weaves through the community offer a unique charm, creating a haven for maritime enthusiasts.

MOTORIZED SEAWATER BODY



WHITE THE PARTY AND ADDRESS OF THE PARTY AND A

YOUR GATEWAY TO AQUATIC ADVENTURES

Watch yachts gracefully cruise through the open waters, connecting seamlessly to the sea beyond. It's not just a visual delight but a gateway to endless aquatic adventures.

Whether you're an avid sailor or simply love the serenity of water, the motorized seawater body adds a unique dimension to your living experience. It's a constant reminder of the freedom, luxury, and excitement that define life on Sobha Siniya Island.



QUINTESSENTIAL LIVING

YOUR QUINTESSENTIAL LIFESTYLE AWAITS

The life you've been waiting for—a seamless blend of the sea's endless allure and the luxury of sophisticated living.

A vibrant marina buzzing with life, where every sunrise inspires, and every sunset soothes the soul. It's more than a destination; it's a way of life that captures the essence of serenity and style.



ENRICHED LIFESTYLE

A JOURNEY OF DISCOVERY

Pause to enjoy a perfectly brewed coffee or a decadent dessert at the promenade while you watch yachts sail by on the glittering and glimmering waters.

Life here is more than just living; it's an elevated journey of discovery and fulfilment, creating memories as timeless as Marina Residences itself.

ENRICHED LIVING - THE ELEVATED LIFESTYLE YOU DESERVE

At Maria Residences, life isn't just lived - it's celebrated, every day.

Begin your day with breathtaking open sea views and step out to explore a vibrant community brimming with exceptional entertainment options.



YACHT CLUB WITH BOAT MOORING

YOUR MARITIME HAVEN -YACHT CLUB OF DREAMS

At Marina Residences, your passion for the sea finds its perfect home.


At the heart of this community lies the yacht club, a sanctuary for ocean lovers, offering seamless access to the azure waters of the open sea.



YACHT CLUB WITH BOAT MOORING

WHERE THE SHIMMERING HORIZON STRETCHES ENDLESSLY

Dock your private yacht at the pier after a thrilling day on the azure waters of the Arabian Sea. With advanced mooring facilities, your yacht is always ready for the next voyage.



For those who prefer a leisurely pace, the motorized water body weaves through the island, offering picturesque canals for perfect sunsets.


At Marina Residences, the horizon is not just a view but an invitation to explore the world beyond.

Brimming Promenade

A STROLL THROUGH DELIGHT -VIBRANT WATERFRONT PROMENADE

Picture yourself strolling along the vibrant promenade, where every step is a feast for the senses. The salty sea breeze carries the warm, inviting scent of freshly baked bread, drawing you toward charming cafés and elegant restaurants.

Whether you're savouring a cozy breakfast or indulging in a luxurious dinner, each table offers a front-row view of the shimmering water alive with charm.

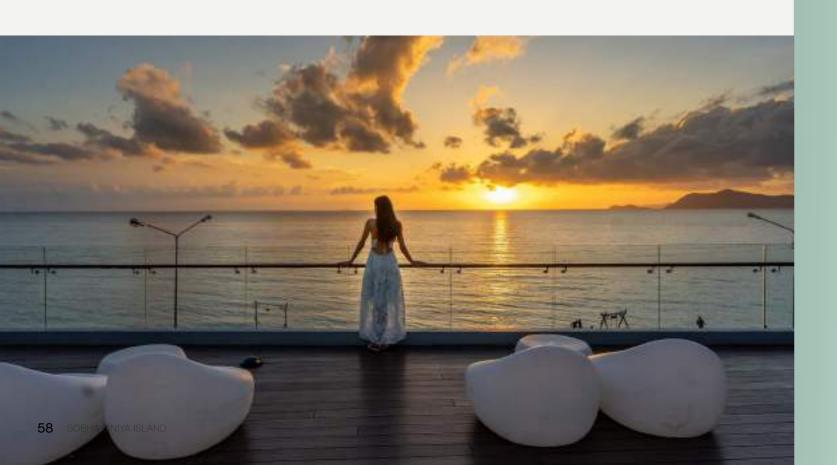


Brimming Promenade

THE HEARTBEAT OF THE PROMENADE

Each corner of the promenade pulses with life, offering the perfect setting to celebrate your milestones with loved ones or enjoy quiet moments of reflection by the sea.

As laughter and music fill the air, enjoy gourmet dishes and sip on exquisite cocktails as the marina's electric charm creates an unforgettable backdrop for your celebrations.






WITH EACH STEP, A VIEW MORE MESMERIZING

As you wander, let the aromas and vibrant atmosphere remind you of life's simplest and sweetest pleasures.

Whether day or night, the Marina Residences promenade ensures an ever-changing tapestry of experiences, inviting you to indulge your senses in this lively waterfront destination.



VIBRANT NIGHTLIFE

GLAMOROUS NIGHTS TO REMEMBER When the sun sets, Marina Residences at Sobha Siniya Island comes alive with nightlife at the brimming promenade that rivals the best global destinations.

Discover glamorous restaurants with panoramic marina views, lively music that keeps you dancing, and a yacht club that exudes elegance.


SHOPPING MALL

RETAIL THERAPY REDEFINED -A SHOPPING HAVEN

Whether it's a girl's day out racking through exclusive fashion collections to find your perfect outfit or indulging in gourmet delicacies with your friends, every visit to the Marina Residences mall is an experience that transcends the ordinary.







LUXURY HOTEL

A WARM WELCOME FOR YOUR FAMILY AND FRIENDS

Let the warm and thoughtful touches make every stay a cherished experience, where time spent together becomes a lasting treasure.

Perfect for staycations or entertaining visitors, the luxury hotel at Marina Residences brings together the best of leisure and luxury, ensuring an experience that leaves a lasting impression on every guest.



WHERE DREAMS SET SAIL

INTRODUCING



Each moment feels effortless - like the gentle glide of a yacht through calm waters.

A beautifully landscaped walkway connects you to the island's other wonders, inviting you to explore, unwind, and reconnect. A place where life moves at your rhythm, wrapped in comfort and making simple moments meaningful.



A PLACE TO FEEL ALIVE

Wander along the promenade where street cafés buzz with warmth, and every turn brings a new delight. Just steps away, the yacht club calls for spontaneous sails, while a luxury mall and hotel promise indulgence at a moment's notice. Every detail is designed to stir the senses.

SERENITY AT HOME

AN EMBRACE YOU LONG FOR

As the call of flamingos echoes softly in the distance, peaceful mornings take on a renewed sense of joy. With every turn of the page in your favourite book, the open sea unfolds before you, its gentle waves setting the perfect rhythm to your day.

This is more than just a moment - it's a sense of belonging, where the beauty of the sea and the calm of your surroundings create a comforting embrace. Rediscover the simple pleasure of a home that feels uniquely and truly yours.





AMENITIES PODIUM

Whether you seek adventure in the water, relaxation on the sand, or simply a quiet moment to connect with yourself, Marina Residences at Sobha Siniya Island promises a perfect retreat.

AMENITIES PODIUM

AMENITIES WITH A VIEW

Picture yourself standing on a sunlit podium, the salty sea breeze playfully flowing through your hair while flamingos glide gracefully across the sky, their pink hues painting a breathtaking scene against the shimmering waters.

This is no ordinary setting—it's a place where the extraordinary becomes part of your everyday.



72 SOBHA SINIYA ISLAND MARINA RESIDENCES 73



AMENITIES PODIUM

AMENITY-RICH PODIUMS

As you explore the dedicated podiums at Marina Residences, a world of possibilities unfolds before you. Dive into the crystal-clear infinity pools that seem to blend seamlessly with the horizon or find your rhythm at the state-of-the-art fitness centres overlooking the marina. Cozy lounges invite you to relax and reconnect, while vibrant outdoor play areas offer boundless joy for your toddlers.

With the sea as your constant companion, every moment feels like a story waiting to be written - one filled with serenity, energy, and the endless charm of life by the water.

LUSH PARKS & LANDSCAPED GARDENS

NATURE'S EMBRACE – LUSH GREENERY TO SOOTHE YOUR SOUL

Walk through pathways framed by colourful blooms while every little giggle and tiny eager steps of your toddlers bring you endless joy. Watch these precious moments unfold while you reconnect with nature in the lush parks and beautifully landscaped gardens.

The lush green spaces are more than just a visual treat; they're a sanctuary that nurtures your well-being.



76 SOBHA SINIYA ISLAND

MARINA RESIDENCES 77









YOUR FULLY FURNISHED RETREAT AWAITS



Experience effortless luxury at Tower A - Marina Residences. Each unit is fully furnished, with every detail meticulously crafted for immediate comfort and style. Simply pack your bags and start enjoying a life of sophistication and ease from day one.

82 SOBHA SINIYA ISLAND

MARINA RESIDENCES 83

BEDROOM





BATHROOM

EFFORTLESS PROPERTY MANAGEMENT



For the first time, Marina Residences at Sobha Siniya Island proudly offers post-handover property management services, designed to simplify your life and secure your investment with Stay by Latinem.

At Stay by Latinem, property management is effortless, allowing you to maximize your investment returns without lifting a finger. From the moment you decide to list your property, every aspect of the process is handled, ensuring a smooth and profitable experience.



86 SOBHA SINIYA ISLAND

MARINA RESIDENCES 87

STAY BY LATINEM



LEAVE THE DETAILS TO US

A comprehensive property management solution that takes care of everything, from onboarding to day-to-day operations.

TYPES OF SERVICES WE PROVIDE TO HOMEOWNERS

- Owner dashboard and app
- Professional photography of apartment
- Payment of tourism tax
- Monthly reports
- Daily pricing
- Applicable authority registration
- Housekeeping & upkeep
- Organizing maintenance
- Client relationship manager
- Guest vetting

TYPES OF SERVICES WE PROVIDE TO GUESTS

- World class community stay
- Luxury linens and towels
- Premium amenities
- Quick communication
- Personalized Check-in/Check-Out

Stay by Latinem, commits on delivering exceptional service to both property owners and guests, ensuring that every stay is a memorable one.



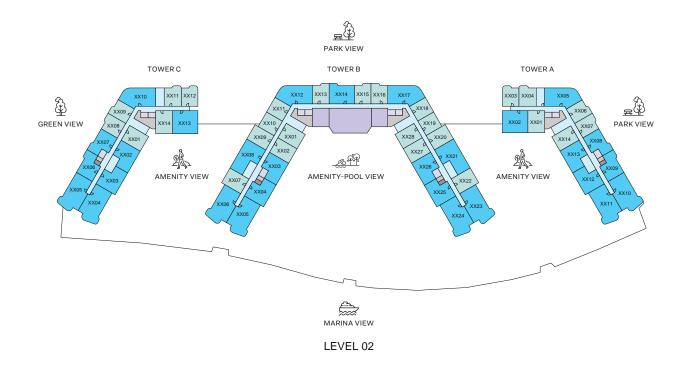
FLOOR AND UNIT PLANS

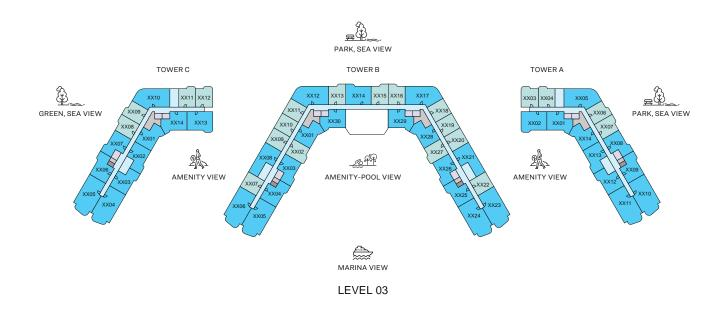


ACD: JUNE 2029

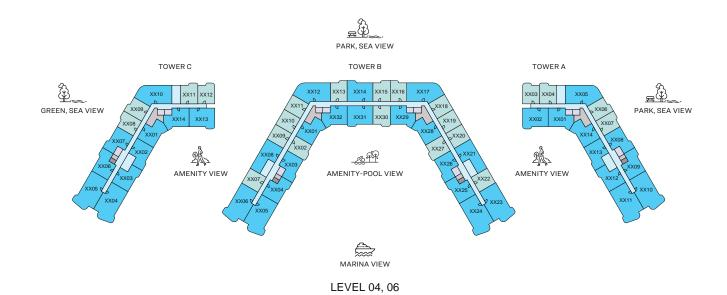
FLOOR AND UNIT PLANS

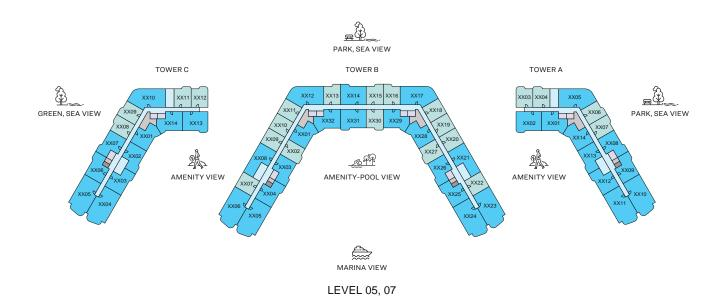






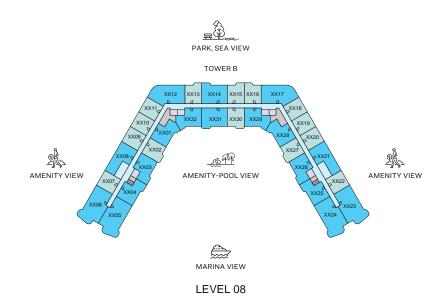


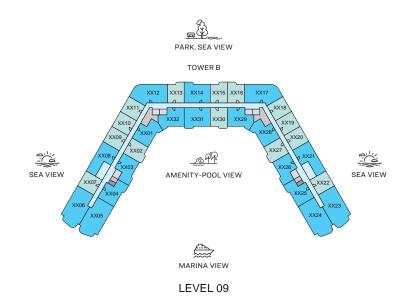






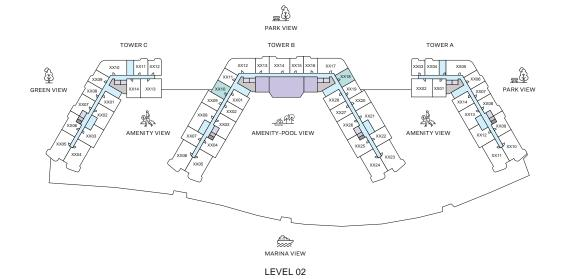


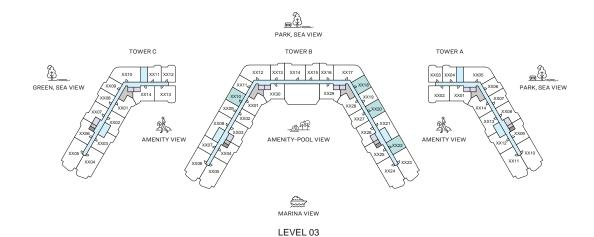


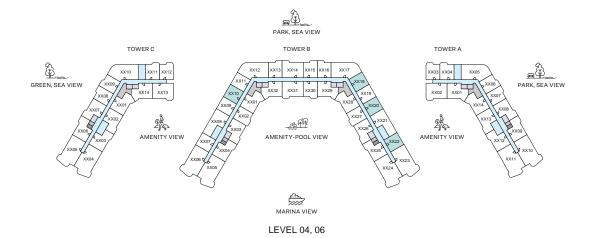














(with powder room + balcony)

TOTAL SALEABLE AREA

SUITE RANGE = 465.22 - 465.75 SQ.FT. BALCONY = 48.11 SQ.FT. TOTAL = RANGE 513.33 - 513.87 SQ.FT. List of unit numbers with this unit plan:

VIEWS

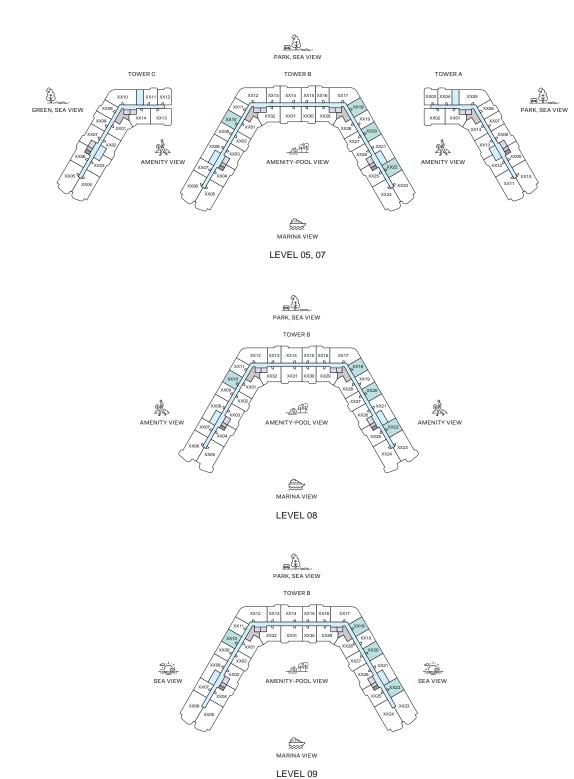
Amenity B-322, B-422, B-522, B-622, B-722, B-822

Park View B-210, B-218

Park, Sea View

B-310, B-318, B-320, B-410, B-418, B-420, B-510, B-518, B-520, B-610, B-618, B-620, B-710, B-718, B-720, B-810, B-818, B-820 Sea View B-910, B-918, B-920, B-922







(with powder room + balcony)

TOTAL SALEABLE AREA

SUITE RANGE = 465.22 - 465.75 SQ.FT. BALCONY = 48.11 SQ.FT. TOTAL = RANGE 513.33 - 513.87 SQ.FT.

List of unit numbers with this unit plan:

VIEWS

B-322, B-422, B-522, B-622, B-722, B-822

Park View B-210, B-218

B-310, B-318, B-320, B-410, B-418, B-420, B-510, B-518, B-520, B-610, B-618, B-620, B-710, B-718, B-720, B-810, B-818, B-820

B-910, B-918, B-920, B-922





(with powder room + balcony)

TOTAL SALEABLE AREA

SUITE RANGE = 465.22 - 465.75 SQ.FT. BALCONY = 48.11 SQ.FT. TOTAL = RANGE 513.33 - 513.87 SQ.FT. List of unit numbers with this unit plan:

VIEWS

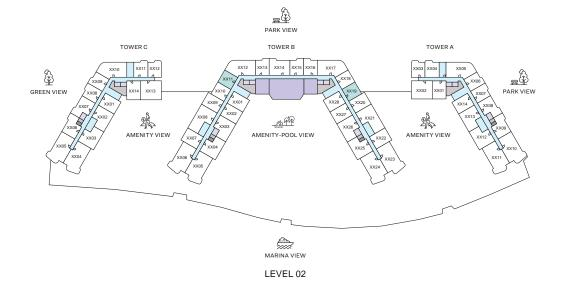
Amenity B-322, B-422, B-522, B-622, B-722, B-822

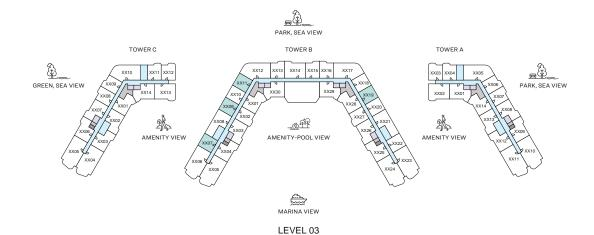
Park View B-210, B-218

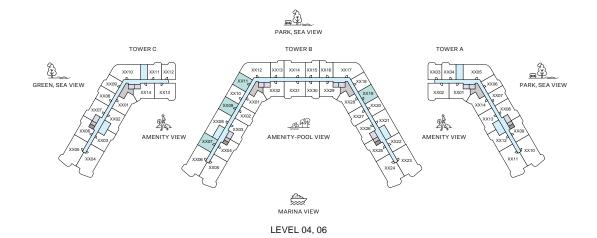
Park, Sea View B-310, B-318, B-320, B-410, B-418, B-420, B-510, B-518, B-520, B-610, B-618, B-620, B-710, B-718, B-720, B-810, B-818, B-820 Sea View

B-910, B-918, B-920, B-922











(with powder room + balcony)

TOTAL SALEABLE AREA

SUITE RANGE = 465.22 - 466.18 SQ.FT. BALCONY = 48.11 SQ.FT. TOTAL RANGE = 513.33 - 514.30 SQ.FT. List of unit numbers with this unit plan:

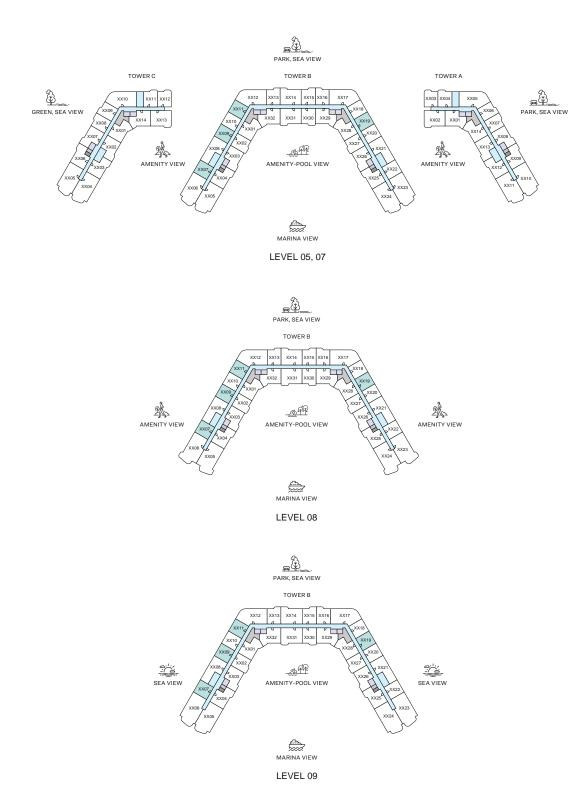
VIEWS

Amenity B-307, B-407, B-507, B-607, B-707, B-807

Park View B-211, B-219

Park, Sea View B-309, B-311, B-319, B-409, B-411, B-419, B-509, B-511, B-519, B-609, B-611, B-619, B-709, B-711, B-719, B-809, B-811, B-819 Sea View B-907, B-909, B-911, B-919







TYPE A
VARIANT 1

(with powder room + balcony)

TOTAL SALEABLE AREA

SUITE RANGE = 465.22 - 466.18 SQ.FT. BALCONY = 48.11 SQ.FT. TOTAL RANGE = 513.33 - 514.30 SQ.FT. List of unit numbers with this unit plan:

VIEWS

B-307, B-407, B-507, B-607, B-707, B-807

Park View B-211, B-219

Park, Sea View B-309, B-311, B-319, B-409, B-411, B-419, B-509, B-511, B-519, B-609, B-611, B-619, B-709, B-711, B-719, B-809, B-811, B-819 Sea View B-907, B-909, B-911, B-919





TYPE A
VARIANT 1
(with powder room + balcony)

•

TOTAL SALEABLE AREA

SUITE RANGE = 465.22 - 466.18 SQ.FT. BALCONY = 48.11 SQ.FT. TOTAL RANGE = 513.33 - 514.30 SQ.FT. List of unit numbers with this unit plan:

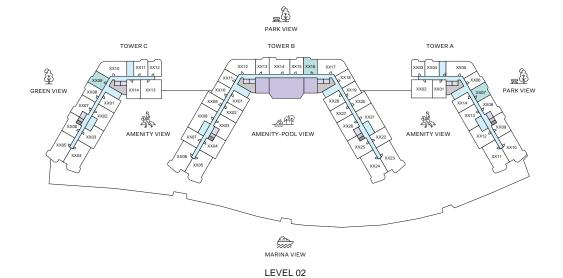
VIEWS

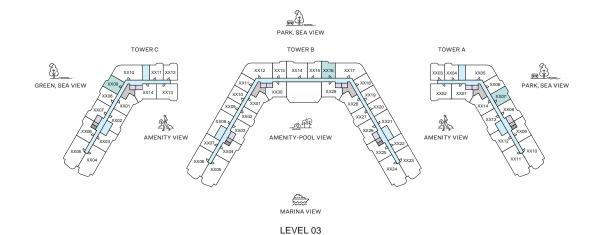
Amenity B-307, B-407, B-507, B-607, B-707, B-807

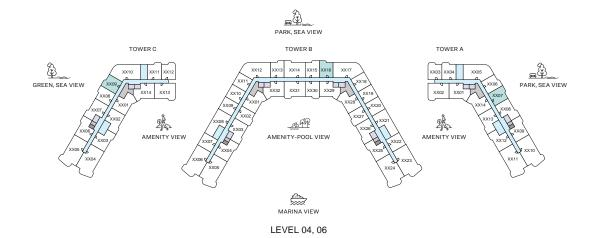
Park View B-211, B-219

Park, Sea View B-309, B-311, B-319, B-409, B-411, B-419, B-509, B-511, B-519, B-609, B-611, B-619, B-709, B-711, B-719, B-809, B-811, B-819 Sea View B-907, B-909, B-911, B-919











(with powder room + balcony)

TOTAL SALEABLE AREA

SUITE RANGE = 463.60 - 465.22 SQ.FT. BALCONY RANGE = 81.48 - 81.70 SQ.FT. TOTAL RANGE = 545.19 - 546.81 SQ.FT. List of unit numbers with this unit plan:

VIEWS

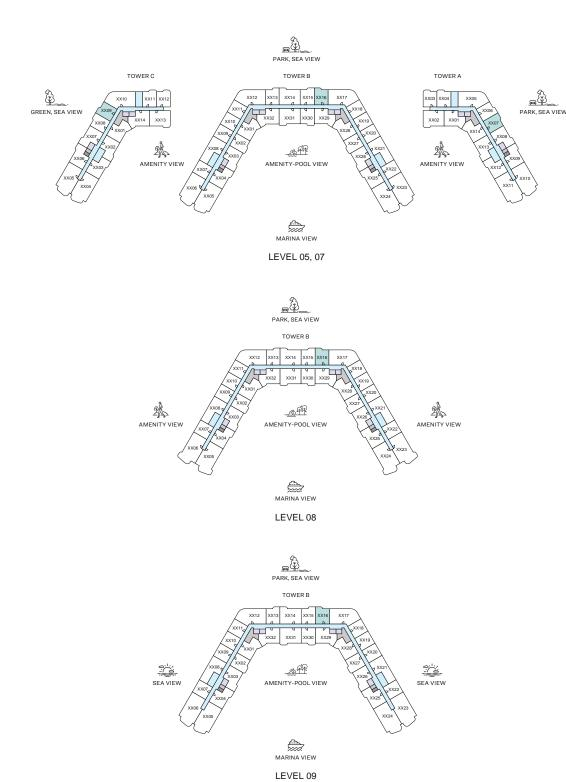
Green View C-209

Green, Sea View C-309, C-409, C-509, C-609, C-709

Park View A-207, B-216

A-307, B-316, A-407, B-416, A-507, B-516, A-607, B-616, A-707, B-716, B-816, B-916







(with powder room + balcony)

TOTAL SALEABLE AREA

SUITE RANGE = 463.60 - 465.22 SQ.FT. BALCONY RANGE = 81.48 - 81.70 SQ.FT. TOTAL RANGE = 545.19 - 546.81 SQ.FT. List of unit numbers with this unit plan:

VIEWS

Green View C-209

Green, Sea View C-309, C-409, C-509, C-609, C-709

Park View A-207, B-216 A-307, B-316, A-407, B-416, A-507, B-516, A-607, B-616, A-707, B-716, B-816, B-916





(with powder room + balcony)

TOTAL SALEABLE AREA

SUITE RANGE = 463.60 - 465.22 SQ.FT. BALCONY RANGE = 81.48 - 81.70 SQ.FT. TOTAL RANGE = 545.19 - 546.81 SQ.FT. List of unit numbers with this unit plan:

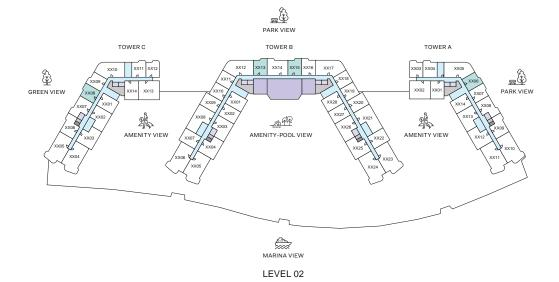
VIEWS

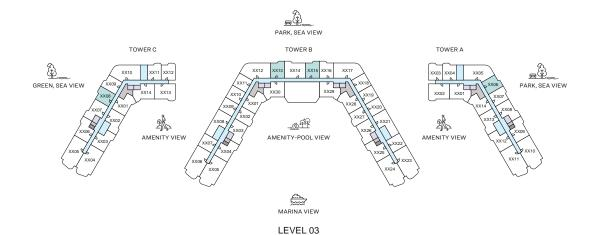
Green View C-209

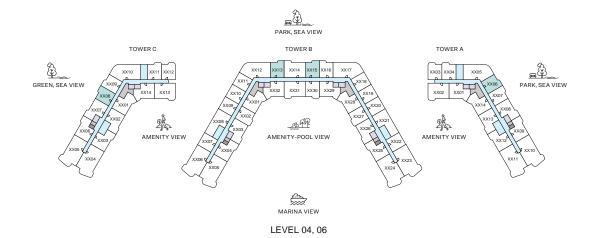
Green, Sea View C-309, C-409, C-509, C-609, C-709

Park View A-207, B-216 Park, Sea View A-307, B-316, A-407, B-416, A-507, B-516, A-607, B-616, A-707, B-716, B-816, B-916









BEDROOM APARTMENT TYPE B VARIANT 1

(with powder room + balcony)

TOTAL SALEABLE AREA

SUITE RANGE = 463.60 - 465.22 SQ.FT. BALCONY RANGE = 81.48 - 81.70 SQ.FT. TOTAL RANGE = 545.19 - 546.81 SQ.FT. List of unit numbers with this unit plan:

VIEWS

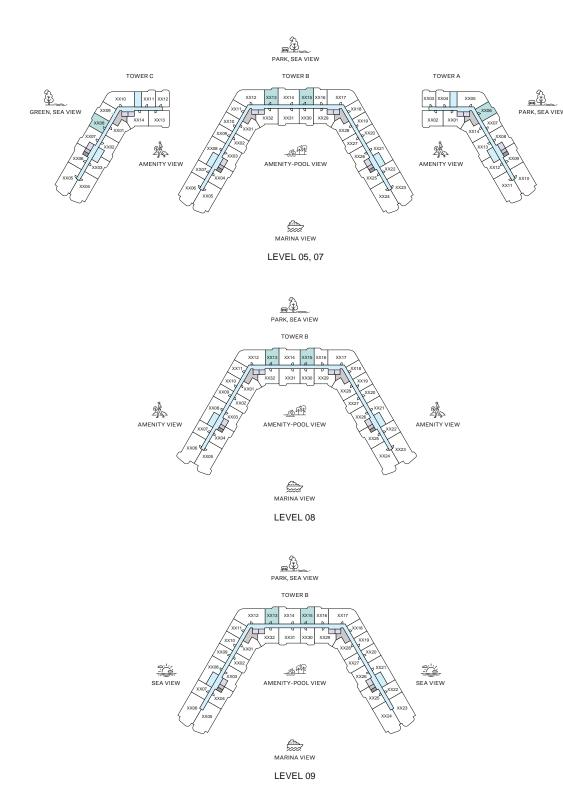
Green View C-208

Green, Sea View C-308, C-408, C-508, C-608, C-708

Park View A-206, B-213, B-215 ark, Sea View

A-306, B-313, B-315, A-406, B-413, B-415, A-506, B-513, B-515, A-606, B-613, B-615, A-706, B-713, B-715, B-813, B-815, B-913, B-915







TYPE B VARIANT 1

(with powder room + balcony)

TOTAL SALEABLE AREA

SUITE RANGE = 463.60 - 465.22 SQ.FT. BALCONY RANGE = 81.48 - 81.70 SQ.FT. TOTAL RANGE = 545.19 - 546.81 SQ.FT. List of unit numbers with this unit plan:

VIEWS

Green View C-208

Green, Sea View C-308, C-408, C-508, C-608, C-708

Park View A-206, B-213, B-215 ark, Sea View

A-306, B-313, B-315, A-406, B-413, B-415, A-506, B-513, B-515, A-606, B-613, B-615, A-706, B-713, B-715, B-813, B-815, B-913, B-915





(with powder room + balcony)

TOTAL SALEABLE AREA

SUITE RANGE = 463.60 - 465.22 SQ.FT. BALCONY RANGE = 81.48 - 81.70 SQ.FT. TOTAL RANGE = 545.19 - 546.81 SQ.FT. List of unit numbers with this unit plan:

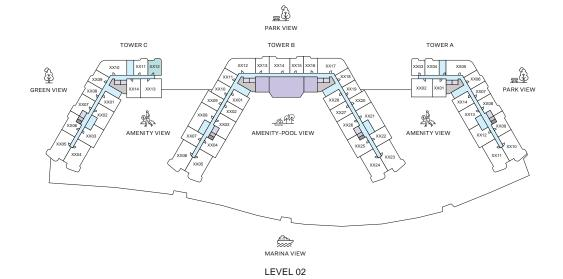
VIEWS

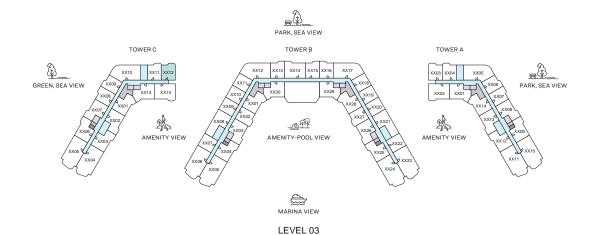
Green View C-208

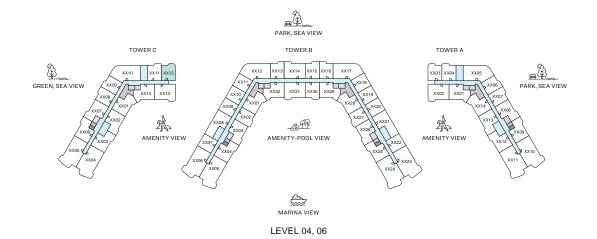
Green, Sea View C-308, C-408, C-508, C-608, C-708

Park View A-206, B-213, B-215 Park, Sea View
A-306, B-313, B-315, A-406, B-413, B-415, A-506, B-513, B-515, A-606, B-613, B-615, A-706, B-713, B-715, B-813, B-815, B-913, B-915











TYPE C

(with powder room + balcony)

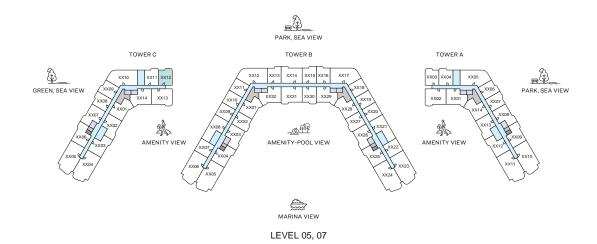
TOTAL SALEABLE AREA SUITE = 465.32 SQ.FT. BALCONY = 80.51 SQ.FT. TOTAL = 545.84 SQ.FT. List of unit numbers with this unit plan:

VIEWS

Park View C-212

Park, Sea View C-312, C-412, C-512, C-612, C-712





BEDROOM APARTMENT TYPE C
(with powder room + balcony)

TOTAL SALEABLE AREA SUITE = 465.32 SQ.FT. BALCONY = 80.51 SQ.FT. TOTAL = 545.84 SQ.FT. ${\it List~of~unit~numbers~with~this~unit~plan:}$

VIEWS

Park View C-212

Park, Sea View C-312, C-412, C-512, C-612, C-712





TYPE C
(with powder room + balcony)

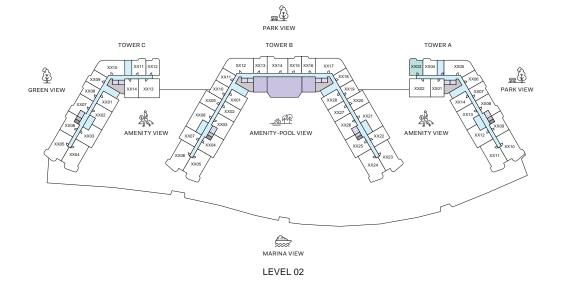
TOTAL SALEABLE AREA SUITE = 465.32 SQ.FT. BALCONY = 80.51 SQ.FT. TOTAL = 545.84 SQ.FT. List of unit numbers with this unit plan:

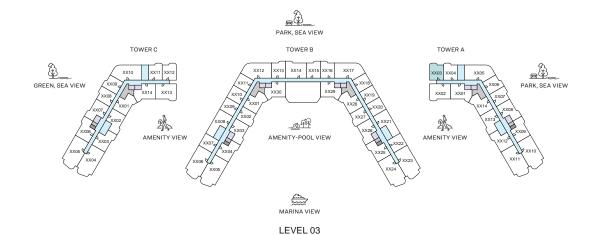
VIEWS

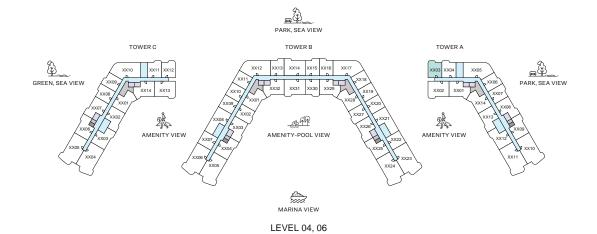
Park View C-212

Park, Sea View C-312, C-412, C-512, C-612, C-712









BEDROOM APARTMENT TYPE C
VARIANT 1
(with powder room + balcony)

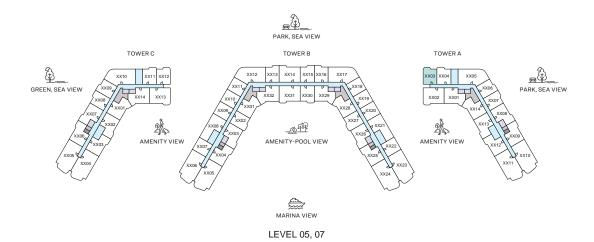
TOTAL SALEABLE AREA SUITE = 465.32 SQ.FT. BALCONY = 80.51 SQ.FT. TOTAL = 545.84 SQ.FT. List of unit numbers with this unit plan:

VIEWS

Park View A-203

Park, Sea View A-303, A-403, A-503, A-603, A-703





BEDROOM APARTMENT TYPE C
VARIANT 1
(with powder room + balcony)

TOTAL SALEABLE AREA SUITE = 465.32 SQ.FT. BALCONY = 80.51 SQ.FT. TOTAL = 545.84 SQ.FT. ${\it List~of~unit~numbers~with~this~unit~plan:}$

VIEWS

Park View A-203

Park, Sea View A-303, A-403, A-503, A-603, A-703





TYPE C
VARIANT 1
(with powder room + balcony)

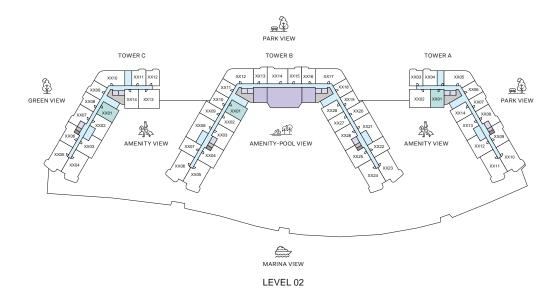
TOTAL SALEABLE AREA SUITE = 465.32 SQ.FT. BALCONY = 80.51 SQ.FT. TOTAL = 545.84 SQ.FT. List of unit numbers with this unit plan:

VIEWS

Park View A-203

Park, Sea View A-303, A-403, A-503, A-603, A-703







TYPE D

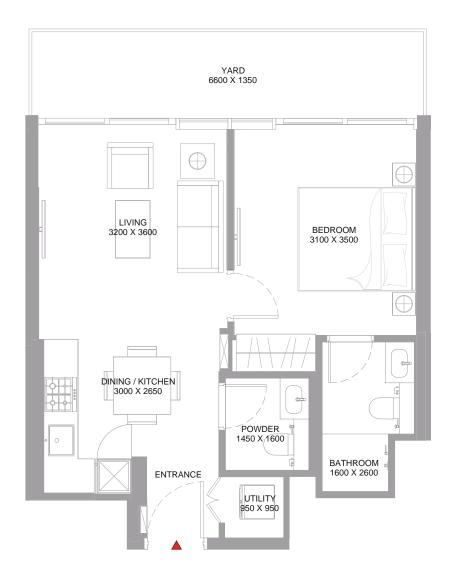
(with powder room + yard)

TOTAL SALEABLE AREA

SUITE RANGE = 499.55 - 501.71 SQ.FT. YARD RANGE = 114.64 - 114.74 SQ.FT. TOTAL RANGE = 614.19 - 616.34 SQ.FT. ${\it List~of~unit~numbers~with~this~unit~plan:}$

VIEWS

Amenity A-201, C-201





TYPE D

(with powder room + yard)

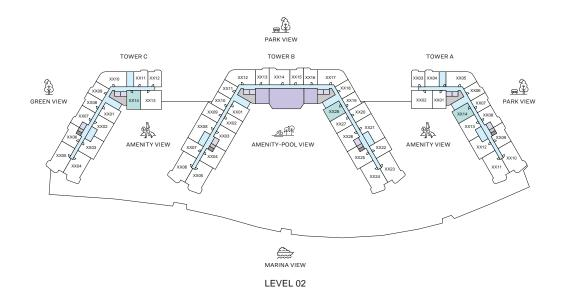
TOTAL SALEABLE AREA

SUITE RANGE = 499.55 - 501.71 SQ.FT. YARD RANGE = 114.64 - 114.74 SQ.FT. TOTAL RANGE = 614.19 - 616.34 SQ.FT. List of unit numbers with this unit plan:

VIEWS

Amenity A-201, C-201







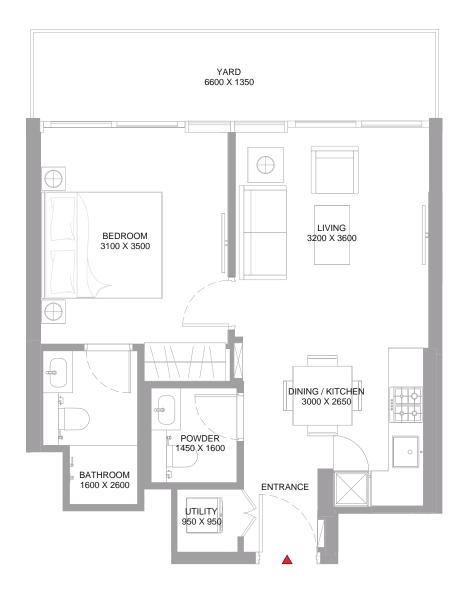
TYPE D
VARIANT 1
(with powder room + yard)

TOTAL SALEABLE AREA

SUITE RANGE = 499.55 - 501.71 SQ.FT. YARD RANGE = 114.64 - 114.74 SQ.FT. TOTAL RANGE = 614.19 - 616.34 SQ.FT. List of unit numbers with this unit plan:

VIEWS

Amenity A-214, C-214





TYPE D
VARIANT 1
(with powder room + yard)

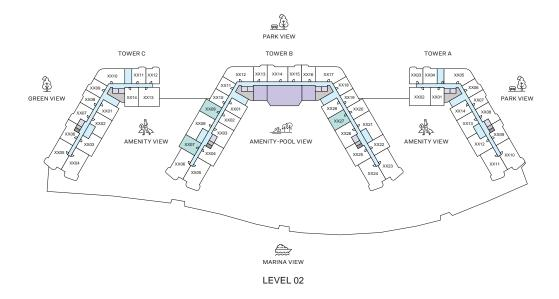
TOTAL SALEABLE AREASUITE RANGE = 499.55 - 501.71 SQ.FT.
YARD RANGE = 114.64 - 114.74 SQ.FT.
TOTAL RANGE = 614.19 - 616.34 SQ.FT.

List of unit numbers with this unit plan:

VIEWS

Amenity A-214, C-214







TYPE E

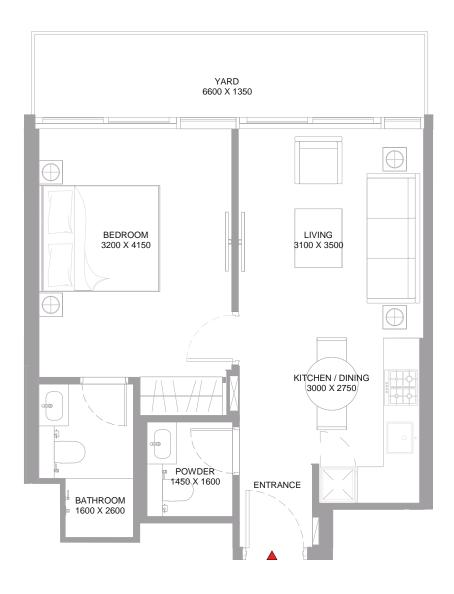
(with powder room + yard)

TOTAL SALEABLE AREA

SUITE RANGE = 510.96 - 514.19 SQ.FT. YARD RANGE = 115.28 - 115.93 SQ.FT. TOTAL RANGE = 626.89 - 629.47 SQ.FT. List of unit numbers with this unit plan:

VIEWS

Amenity B-207, B-209





TYPE E

(with powder room + yard)

TOTAL SALEABLE AREA

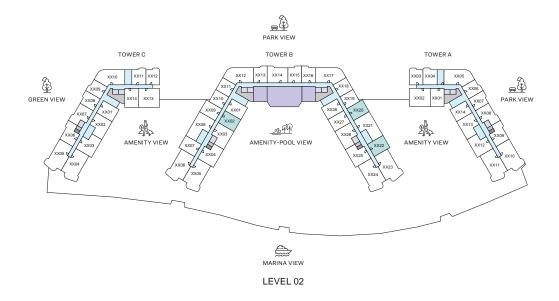
SUITE RANGE = 510.96 - 514.19 SQ.FT. YARD RANGE = 115.28 - 115.93 SQ.FT. TOTAL RANGE = 626.89 - 629.47 SQ.FT. List of unit numbers with this unit plan:

VIEWS

Amenity B-207, B-209

Amenity, Pool View B-227







TYPE E
VARIANT 1
(with powder room + yard)

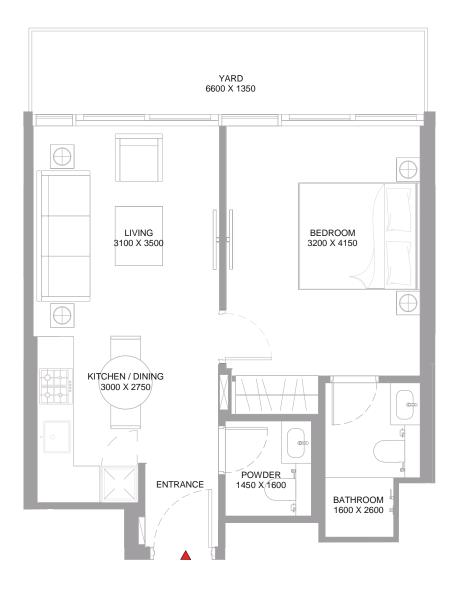
TOTAL SALEABLE AREA

SUITE RANGE = 510.96 - 514.19 SQ.FT. YARD RANGE = 115.28 - 115.93 SQ.FT. TOTAL RANGE = 626.89 - 629.47 SQ.FT. List of unit numbers with this unit plan:

VIEWS

Amenity B-220, B-222

Amenity, Pool View B-202





TYPE E
VARIANT 1
(with powder room + yard)

TOTAL SALEABLE AREA

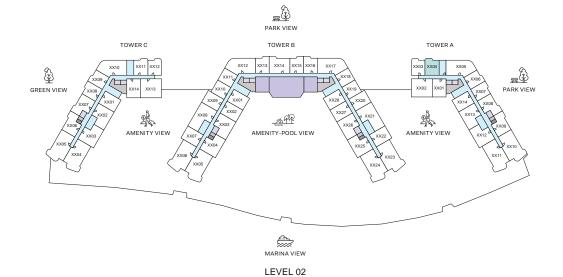
SUITE RANGE = 510.96 - 514.19 SQ.FT. YARD RANGE = 115.28 - 115.93 SQ.FT. TOTAL RANGE = 626.89 - 629.47 SQ.FT. List of unit numbers with this unit plan:

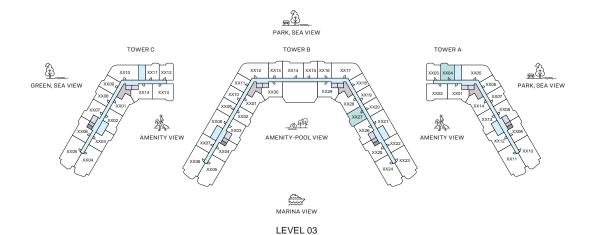
VIEWS

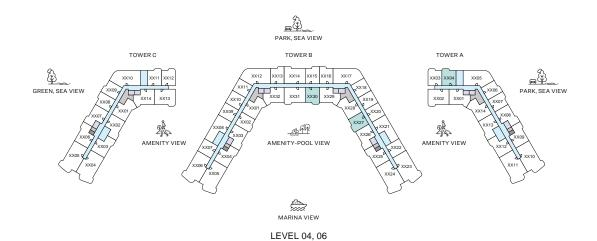
Amenity B-220, B-222

Amenity, Pool View B-202









BEDROOM APARTMENT

TYPE F

(with powder room + balcony)

TOTAL SALEABLE AREA

SUITE RANGE = 463.28 - 465.86 SQ.FT. BALCONY RANGE = 82.24 - 82.56 SQ.FT. TOTAL RANGE = 545.51 - 548.10 SQ.FT. List of unit numbers with this unit plan:

VIEWS

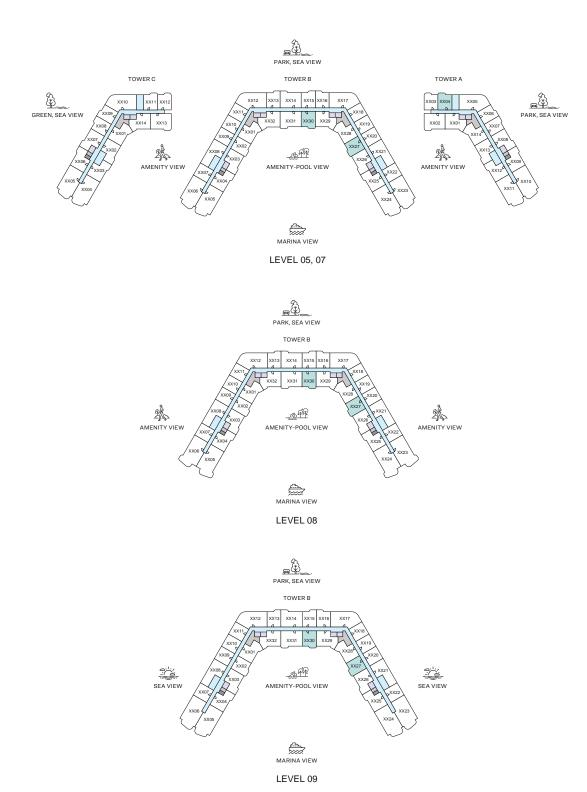
Amenity, Pool, Marina View B-327, B-427, B-430, B-527, B-530, B-627, B-630, B-727, B-730, B-827, B-830, B-927, B-930

Park View A-204

Park, Sea View

A-304, A-404, A-504, A-604, A-704







TYPE F

(with powder room + balcony)

TOTAL SALEABLE AREA

SUITE RANGE = 463.28 - 465.86 SQ.FT. BALCONY RANGE = 82.24 - 82.56 SQ.FT. TOTAL RANGE = 545.51 - 548.10 SQ.FT. List of unit numbers with this unit plan:

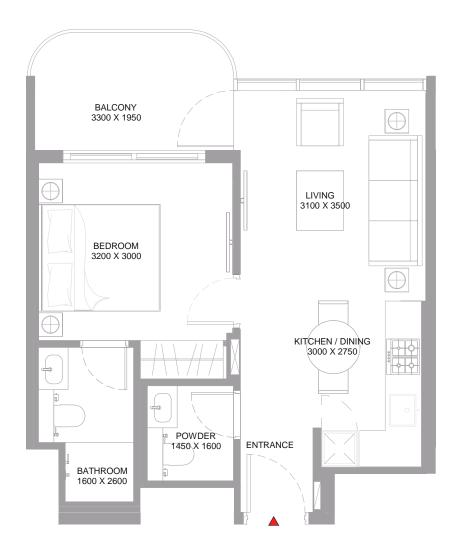
VIEWS

Amenity, Pool, Marina View B-327, B-427, B-430, B-527, B-530, B-627, B-630, B-727, B-730, B-827, B-830, B-927, B-930

Park View A-204

Park, Sea View

A-304, A-404, A-504, A-604, A-704





TYPE F

(with powder room + balcony)

TOTAL SALEABLE AREA

SUITE RANGE = 463.28 - 465.86 SQ.FT. BALCONY RANGE = 82.24 - 82.56 SQ.FT. TOTAL RANGE = 545.51 - 548.10 SQ.FT. List of unit numbers with this unit plan:

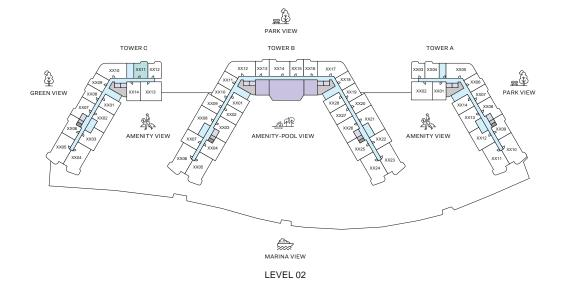
VIEWS

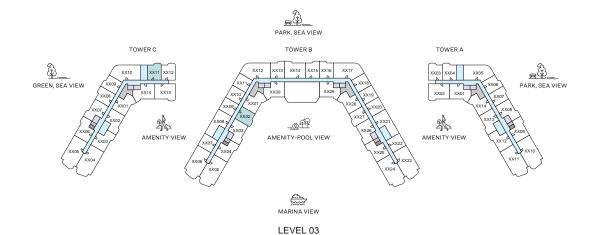
Amenity, Pool, Marina View B-327, B-427, B-430, B-527, B-530, B-627, B-630, B-727, B-730, B-827, B-830, B-927, B-930

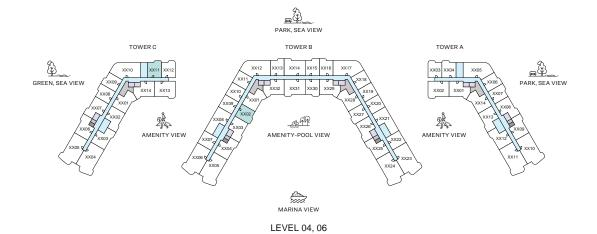
Park View A-204

Park, Sea View A-304, A-404, A-504, A-604, A-704









BEDROOM APARTMENT TYPE F VARIANT 1

(with powder room + balcony)

TOTAL SALEABLE AREA

SUITE RANGE = 463.28 - 465.86 SQ.FT. BALCONY RANGE = 82.24 SQ.FT. TOTAL RANGE = 545.51 - 548.10 SQ.FT. List of unit numbers with this unit plan:

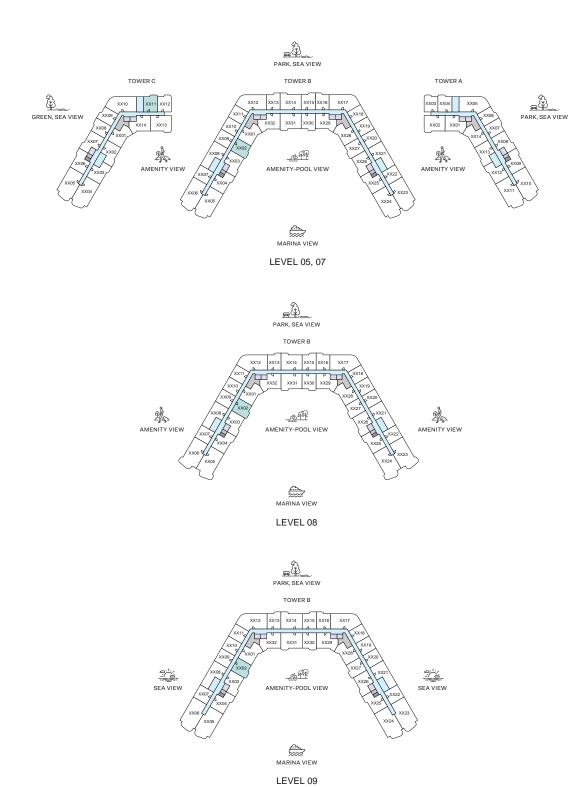
VIEWS

Amenity, Pool View B-302

Amenity, Pool, Marina View B-402, B-502, B-602, B-702, B-802, B-902

Park C-211 Park, Sea View C-311, C-411, C-511, C-611, C-711







TYPEF VARIANT 1 (with powder room + balcony)

TOTAL SALEABLE AREA
SUITE RANGE = 463.28 - 465.86 SQ.FT.
BALCONY RANGE = 82.24 SQ.FT.
TOTAL RANGE = 545.51 - 548.10 SQ.FT.

List of unit numbers with this unit plan:

VIEWS

Amenity, Pool View B-302

Amenity, Pool, Marina View B-402, B-502, B-602, B-702, B-802, B-902

Park C-211 Park, Sea View C-311, C-411, C-511, C-611, C-711





TYPE F
VARIANT 1
(with powder room + balcony)

TOTAL SALEABLE AREA
SUITE RANGE = 463.28 - 465.86 SQ.FT.
BALCONY RANGE = 82.24 SQ.FT.
TOTAL RANGE = 545.51 - 548.10 SQ.FT.

List of unit numbers with this unit plan:

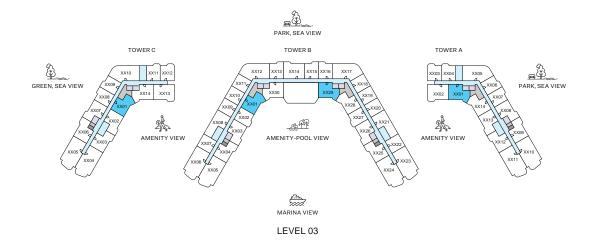
VIEWS

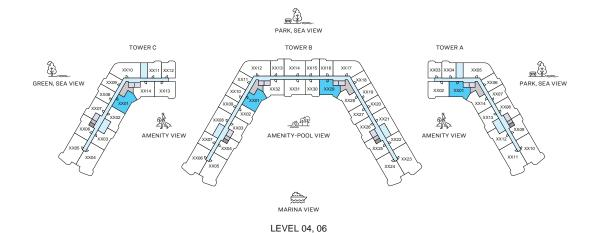
Amenity, Pool View B-302

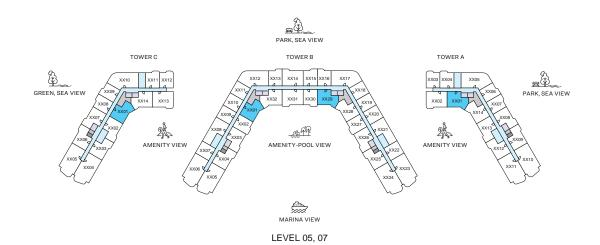
Amenity, Pool, Marina View B-402, B-502, B-602, B-702, B-802, B-902

Park C-211 Park, Sea View C-311, C-411, C-511, C-611, C-711











TYPE A (with balcony)

TOTAL SALEABLE AREA

SUITE RANGE = 628.40 - 640.88 SQ.FT. BALCONY RANGE = 77.50 - 77.61 SQ.FT. TOTAL RANGE = 706 - 718.38 SQ.FT. List of unit numbers with this unit plan:

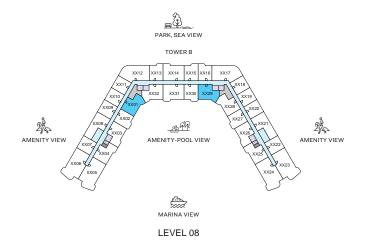
VIEWS

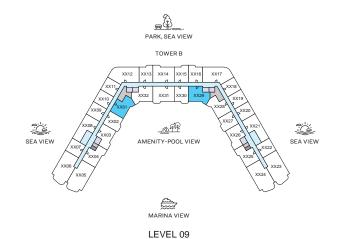
Amenity A-301, A-401

Amenity, Marina View C-301, C-401, A-501, C-501, A-601, C-601, A-701, C-701

Amenity, Pool View B-301 Amenity, Pool, Marina View B-329, B-401, B-429, B-501, B-529, B-601, B-629, B-701, B-729, B-801, B-829, B-901, B-929









TYPE A (with balcony)

TOTAL SALEABLE AREA

SUITE RANGE = 628.40 - 640.88 SQ.FT. BALCONY RANGE = 77.50 - 77.61 SQ.FT. TOTAL RANGE = 706 - 718.38 SQ.FT. List of unit numbers with this unit plan:

VIEWS

Amenity A-301, A-401

Amenity, Marina View C-301, C-401, A-501, C-501, A-601, C-601, A-701, C-701

Amenity, Pool View B-301 Amenity, Pool, Marina View B-329, B-401, B-429, B-501, B-529, B-601, B-629, B-701, B-729, B-801, B-829, B-901, B-929





TYPE A
(with balcony)

TOTAL SALEABLE AREA

SUITE RANGE = 628.40 - 640.88 SQ.FT. BALCONY RANGE = 77.50 - 77.61 SQ.FT. TOTAL RANGE = 706 - 718.38 SQ.FT. List of unit numbers with this unit plan:

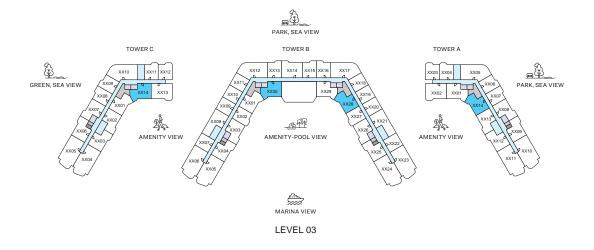
VIEWS

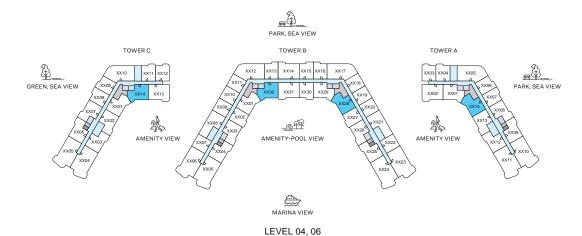
Amenity A-301, A-401

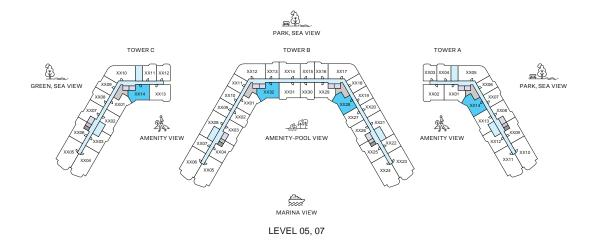
Amenity, Marina View C-301, C-401, A-501, C-501, A-601, C-601, A-701, C-701

Amenity, Pool View B-301 Amenity, Pool, Marina View B-329, B-401, B-429, B-501, B-529, B-601, B-629, B-701, B-729, B-801, B-829, B-901, B-929











TYPE A
VARIANT 1
(with balcony)

TOTAL SALEABLE AREA

SUITE RANGE = 628.40 - 640.88 SQ.FT. BALCONY RANGE = 77.50 - 77.61 SQ.FT. TOTAL RANGE = 706 - 718.38 SQ.FT. List of unit numbers with this unit plan:

VIEWS

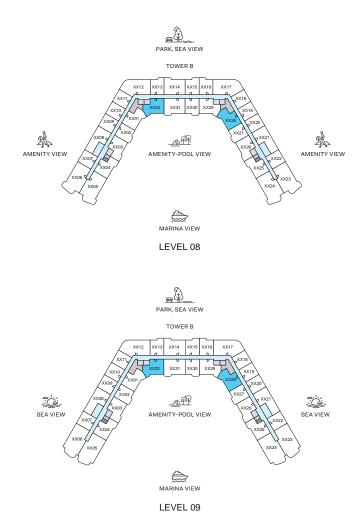
Amenity A-314, A-414

Amenity, Marina View C-314, C-414, A-514, C-514, A-614, C-614, A-714, C-714

Amenity, Pool View B-330 Amenity, Pool, Marina View B-328, B-428, B-432, B-528, B-532, B-628, B-632, B-728, B-732, B-828, B-832, B-928, B-932











TOTAL SALEABLE AREA

SUITE RANGE = 628.40 - 640.88 SQ.FT. BALCONY RANGE = 77.50 - 77.61 SQ.FT. TOTAL RANGE = 706 - 718.38 SQ.FT. List of unit numbers with this unit plan:

VIEWS

Amenity A-314, A-414

Amenity, Marina View C-314, C-414, A-514, C-514, A-614, C-614, A-714, C-714

Amenity, Pool View B-330 Amenity, Pool, Marina View B-328, B-428, B-432, B-528, B-532, B-628, B-632, B-728, B-732, B-828, B-832, B-928, B-932







TOTAL SALEABLE AREA

SUITE RANGE = 628.40 - 640.88 SQ.FT. BALCONY RANGE = 77.50 - 77.61 SQ.FT. TOTAL RANGE = 706 - 718.38 SQ.FT. List of unit numbers with this unit plan:

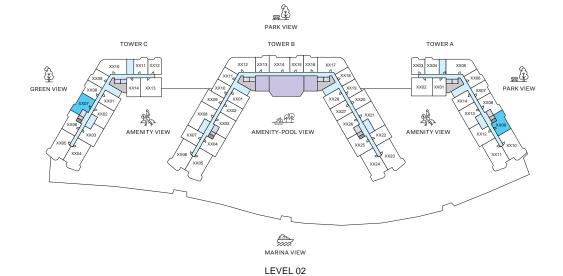
VIEWS

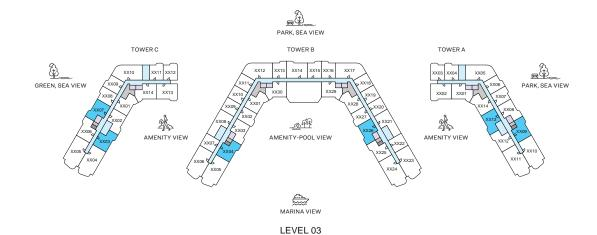
Amenity A-314, A-414

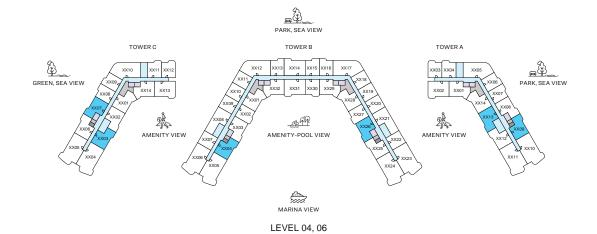
Amenity, Marina View C-314, C-414, A-514, C-514, A-614, C-614, A-714, C-714

Amenity, Pool View B-330 Amenity, Pool, Marina View B-328, B-428, B-432, B-528, B-532, B-628, B-632, B-728, B-732, B-828, B-832, B-928, B-932











TYPE B

(with balcony)

TOTAL SALEABLE AREA

SUITE RANGE = 604.07 - 606.33 SQ.FT. BALCONY RANGE = 81.70 SQ.FT. TOTAL RANGE = 685.77 - 688.03 SQ.FT. List of unit numbers with this unit plan:

VIEWS

Amenity, Marina View A-313, C-303, A-413, C-403, A-513, C-503, A-613, C-603, A-713, C-703

Amenity, Pool View B-304

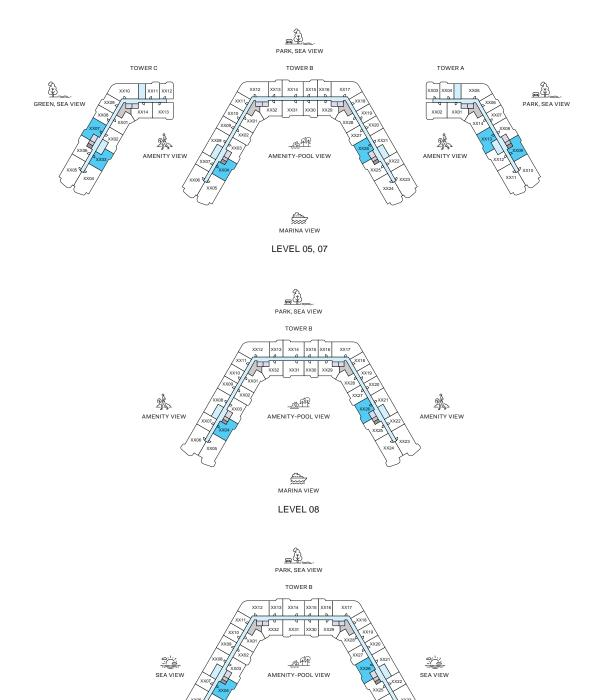
Amenity, Pool, Marina View B-326, B-404, B-426, B-504, B-526, B-604, B-626, B-704, B-726, B-804, B-826, B-904, B-926 Green View C-207

Green, Sea View C-307, C-407, C-507, C-607, C-707

Park View A-209

> Park, Sea View A-309, A-409, A-509, A-609, A-709







TYPE B

(with balcony)

TOTAL SALEABLE AREA

SUITE RANGE = 604.07 - 606.33 SQ.FT. BALCONY RANGE = 81.70 SQ.FT. TOTAL RANGE = 685.77 - 688.03 SQ.FT. List of unit numbers with this unit plan:

MARINA VIEW

VIEWS

Amenity, Marina View A-313, C-303, A-413, C-403, A-513, C-503, A-613, C-603, A-713, C-703

Amenity, Pool View B-304

Amenity, Pool, Marina View B-326, B-404, B-426, B-504, B-526, B-604, B-626, B-704, B-726, B-804, B-826, B-904, B-926 Green View C-207

Green, Sea View C-307, C-407, C-507, C-607, C-707

Park View A-209

> Park, Sea View A-309, A-409, A-509, A-609, A-709





TYPE B

(with balcony)

TOTAL SALEABLE AREA

SUITE RANGE = 604.07 - 606.33 SQ.FT. BALCONY RANGE = 81.70 SQ.FT. TOTAL RANGE = 685.77 - 688.03 SQ.FT. List of unit numbers with this unit plan:

VIEWS

Amenity, Marina View A-313, C-303, A-413, C-403, A-513, C-503, A-613, C-603, A-713, C-703

Amenity, Pool View B-304

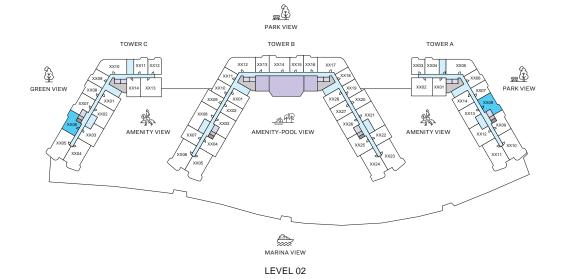
Amenity, Pool, Marina View B-326, B-404, B-426, B-504, B-526, B-604, B-626, B-704, B-726, B-804, B-826, B-904, B-926 Green View C-207

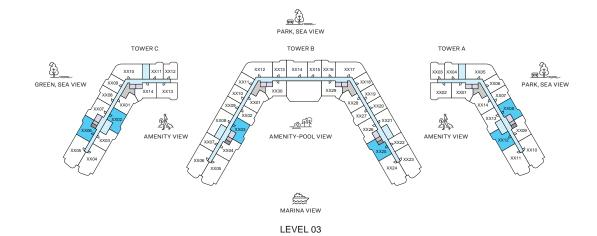
Green, Sea View C-307, C-407, C-507, C-607, C-707

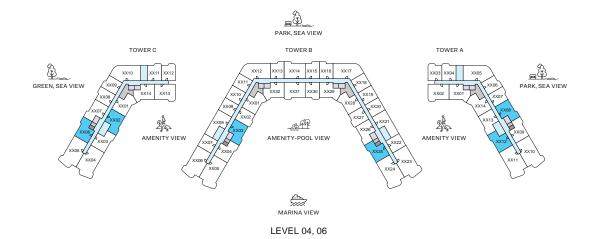
Park View A-209

> Park, Sea View A-309, A-409, A-509, A-609, A-709











TYPE B
VARIANT 1
(with balcony)

TOTAL SALEABLE AREA

SUITE RANGE =604.07 - 606.33 SQ.FT. BALCONY RANGE = 81.70 SQ.FT. TOTAL RANGE = 685.77 - 688.03 SQ.FT. List of unit numbers with this unit plan:

VIEWS

Amenity, Marina View A-312, C-302, A-412, C-402, A-512, C-502, A-612, C-602, A-712, C-702

Amenity, Pool View B-303

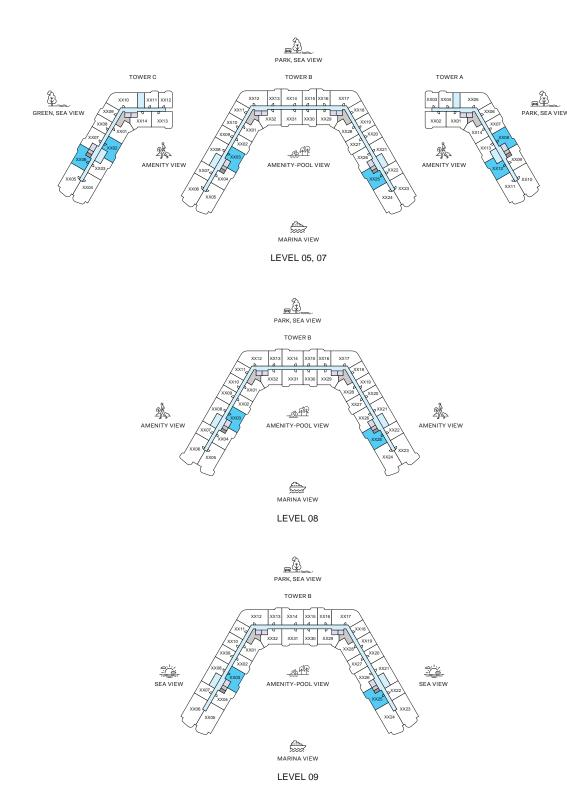
Amenity, Pool, Marina View B-325, B-403, B-425, B-503, B-525, B-603, B-625, B-703, B-725, B-803, B-825, B-903, B-925 Green View C-206

Green, Sea View C-306, C-406, C-506, C-606, C-706

Park View A-208

> Park, Sea View A-308, A-408, A-508, A-608, A-708







TYPE B
VARIANT 1
(with balcony)

TOTAL SALEABLE AREA SUITE RANGE =604.07 - 606.3

SUITE RANGE =604.07 - 606.33 SQ.FT. BALCONY RANGE = 81.70 SQ.FT. TOTAL RANGE = 685.77 - 688.03 SQ.FT. List of unit numbers with this unit plan:

VIEWS

Amenity, Marina View A-312, C-302, A-412, C-402, A-512, C-502, A-612, C-602, A-712, C-702

Amenity, Pool View B-303

Amenity, Pool, Marina View B-325, B-403, B-425, B-503, B-525, B-603, B-625, B-703, B-725, B-803, B-825, B-903, B-925 Green View C-206

Green, Sea View C-306, C-406, C-506, C-606, C-706

Park View A-208

> Park, Sea View A-308, A-408, A-508, A-608, A-708





TYPE B
VARIANT 1
(with balcony)

TOTAL SALEABLE AREA
SUITE RANGE =604.07 - 606.33 SQ.FT.
BALCONY RANGE = 81.70 SQ.FT.
TOTAL RANGE = 685.77 - 688.03 SQ.FT.

List of unit numbers with this unit plan:

VIEWS

Amenity, Marina View A-312, C-302, A-412, C-402, A-512, C-502, A-612, C-602, A-712, C-702

Amenity, Pool View B-303

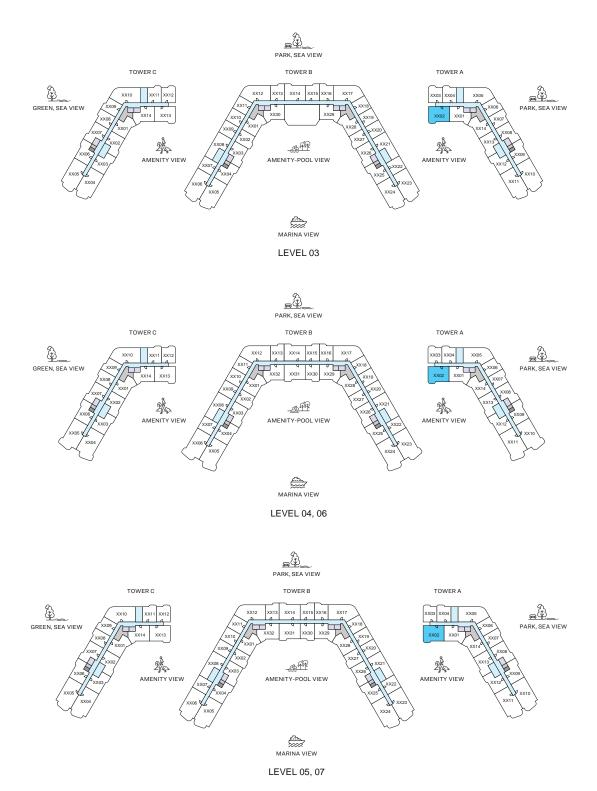
Amenity, Pool, Marina View B-325, B-403, B-425, B-503, B-525, B-603, B-625, B-703, B-725, B-803, B-825, B-903, B-925 Green View C-206

Green, Sea View C-306, C-406, C-506, C-606, C-706

Park View A-208

> Park, Sea View A-308, A-408, A-508, A-608, A-708







TYPE C (with balcony)

TOTAL SALEABLE AREA SUITE = 728.07 SQ.FT. BALCONY = 80.41 SQ.FT. TOTAL = 808.48 SQ.FT. List of unit numbers with this unit plan:

VIEWS

Amenity A-302, A-402

Amenity, Marina View A-502, A-602, A-702





TYPE C

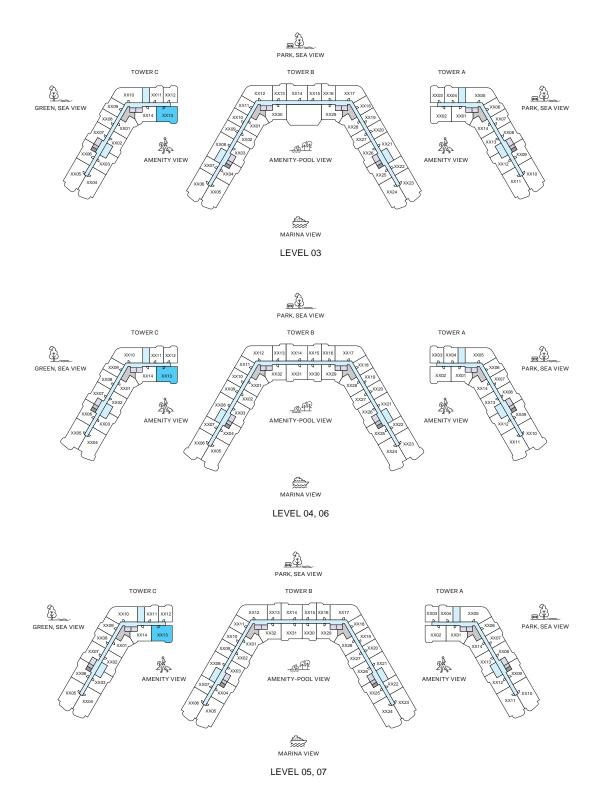
TOTAL SALEABLE AREA SUITE = 728.07 SQ.FT. BALCONY = 80.41 SQ.FT. TOTAL = 808.48 SQ.FT. List of unit numbers with this unit plan:

VIEWS

Amenity A-302, A-402

Amenity, Marina View A-502, A-602, A-702







TYPE C
VARIANT 1
(with balcony)

TOTAL SALEABLE AREA SUITE = 728.07 SQ.FT. BALCONY = 80.41 SQ.FT. TOTAL = 808.48 SQ.FT. List of unit numbers with this unit plan:

VIEWS

Amenity, Marina View C-313, C-413, C-513, C-613, C-713





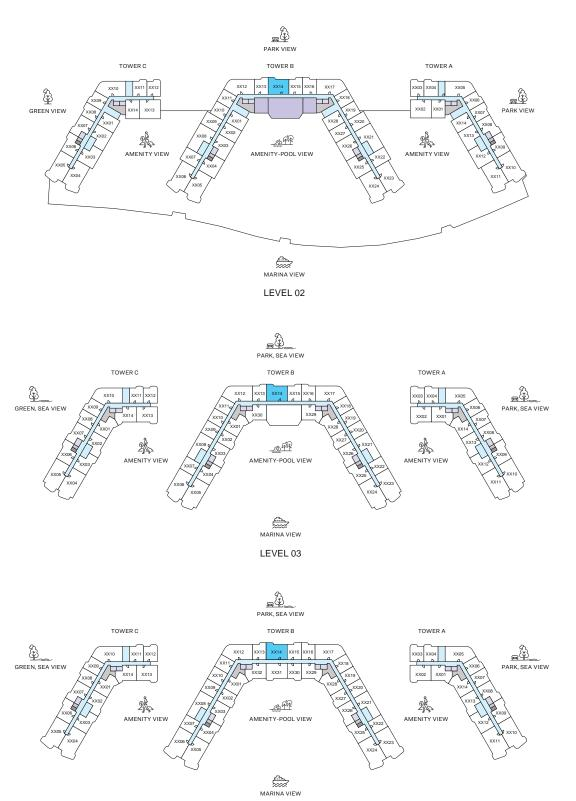
TYPE C
VARIANT 1
(with balcony)

TOTAL SALEABLE AREA SUITE = 728.07 SQ.FT. BALCONY = 80.41 SQ.FT. TOTAL = 808.48 SQ.FT. List of unit numbers with this unit plan:

VIEWS

Amenity, Marina View C-313, C-413, C-513, C-613, C-713







TYPE D

(with balcony)

TOTAL SALEABLE AREA SUITE = 727.75 SQ.FT. BALCONY = 81.59 SQ.FT. TOTAL = 809.34 SQ.FT. List of unit numbers with this unit plan:

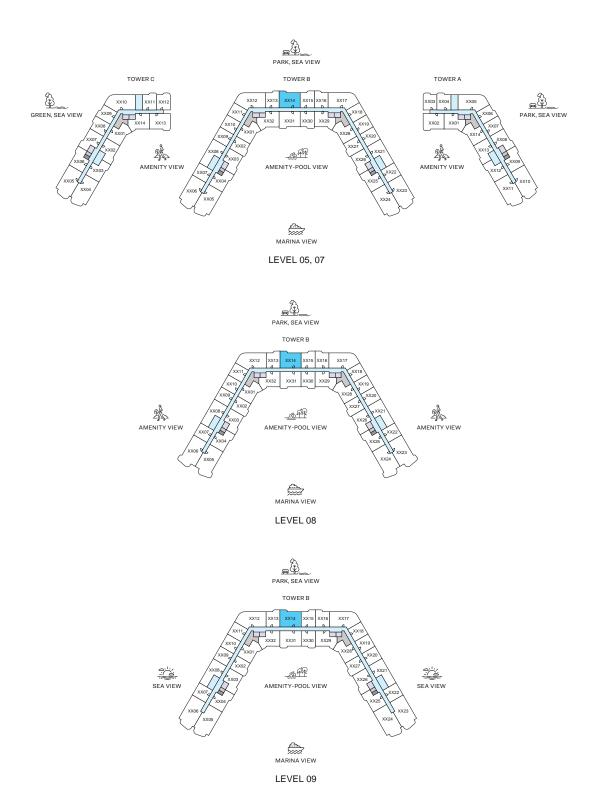
LEVEL 04, 06

VIEWS

Park View B-214

Park, Sea View B-314, B-414, B-514, B-614, B-714, B-814, B-914







TYPE D

(with balcony)

TOTAL SALEABLE AREA SUITE = 727.75 SQ.FT. BALCONY = 81.59 SQ.FT. TOTAL = 809.34 SQ.FT. List of unit numbers with this unit plan:

VIEWS

Park View B-214

Park, Sea View B-314, B-414, B-514, B-614, B-714, B-814, B-914





TYPE D
(with balcony)

TOTAL SALEABLE AREA SUITE = 727.75 SQ.FT. BALCONY = 81.59 SQ.FT. TOTAL = 809.34 SQ.FT. List of unit numbers with this unit plan:

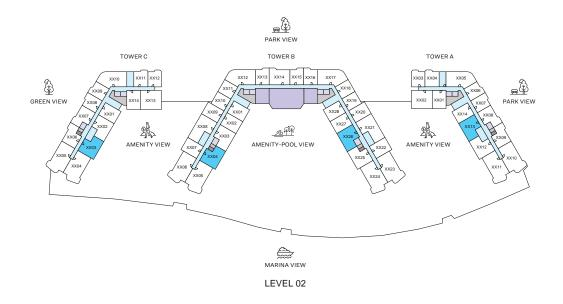
VIEWS

Park View B-214

Park, Sea View B-314, B-414, B-514, B-614, B-714, B-814, B-914









TYPE E (with yard)

TOTAL SALEABLE AREASUITE RANGE = 652.72 - 655.31 SQ.FT.
YARD RANGE = 172.01 - 172.65 SQ.FT.
TOTAL RANGE = 825.38 - 827.31 SQ.FT.

List of unit numbers with this unit plan:

VIEWS

Amenity A-213, C-203

Amenity, Pool View B-204, B-226





TYPE E (with yard)

TOTAL SALEABLE AREASUITE RANGE = 652.72 - 655.31 SQ.FT.
YARD RANGE = 172.01 - 172.65 SQ.FT.
TOTAL RANGE = 825.38 - 827.31 SQ.FT.

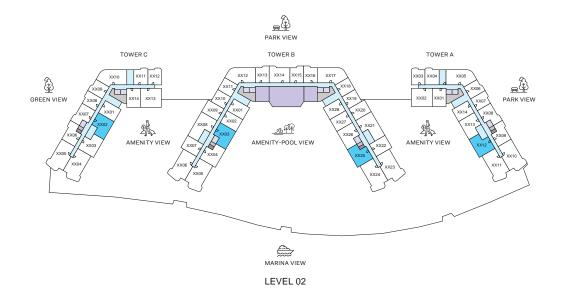
List of unit numbers with this unit plan:

VIEWS

Amenity A-213, C-203

Amenity, Pool View B-204, B-226







TYPE E
VARIANT 1
(with yard)

TOTAL SALEABLE AREASUITE RANGE = 652.72 - 655.31 SQ.FT.
YARD RANGE = 172.01 - 172.65 SQ.FT.
TOTAL RANGE = 824.73 - 827.31 SQ.FT.

List of unit numbers with this unit plan:

VIEWS

Amenity A-212, C-202

Amenity, Pool View B-203, B-225





TYPE E
VARIANT 1
(with yard)

TOTAL SALEABLE AREA

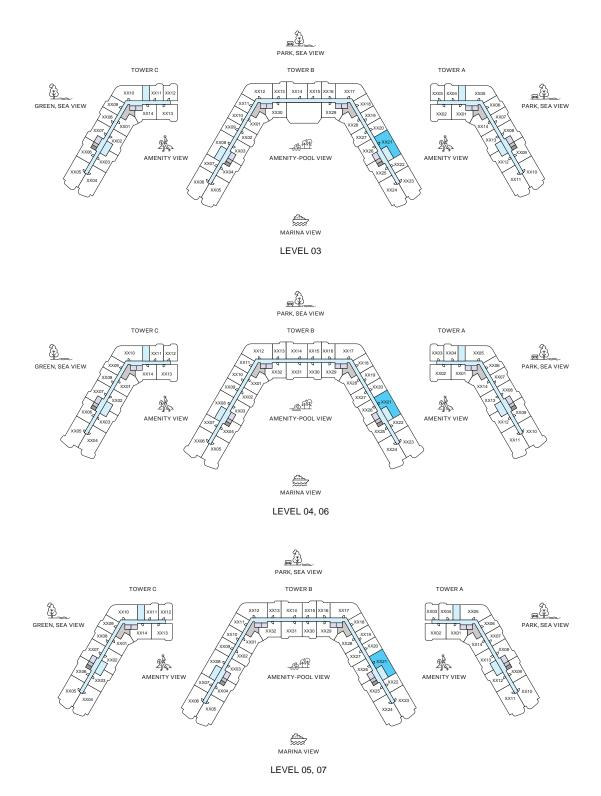
SUITE RANGE = 652.72 - 655.31 SQ.FT. YARD RANGE = 172.01 - 172.65 SQ.FT. TOTAL RANGE = 824.73 - 827.31 SQ.FT. List of unit numbers with this unit plan:

VIEWS

Amenity A-212, C-202

Amenity, Pool View B-203, B-225







TYPEF

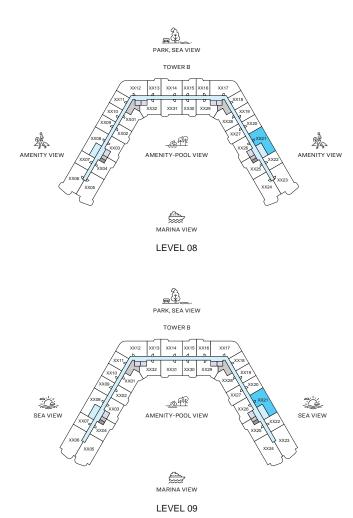
(with balcony)

TOTAL SALEABLE AREA SUITE = 796.31 SQ.FT. BALCONY = 44.02 SQ.FT. TOTAL = 840.34 SQ.FT. List of unit numbers with this unit plan:

VIEWS

B-321, B-421, B-521, B-621, B-721, B-821







TYPE F
(with balcony)

TOTAL SALEABLE AREA SUITE = 796.31 SQ.FT. BALCONY = 44.02 SQ.FT. TOTAL = 840.34 SQ.FT. List of unit numbers with this unit plan:

VIEWS

Amenity B-321, B-421, B-521, B-621, B-721, B-821





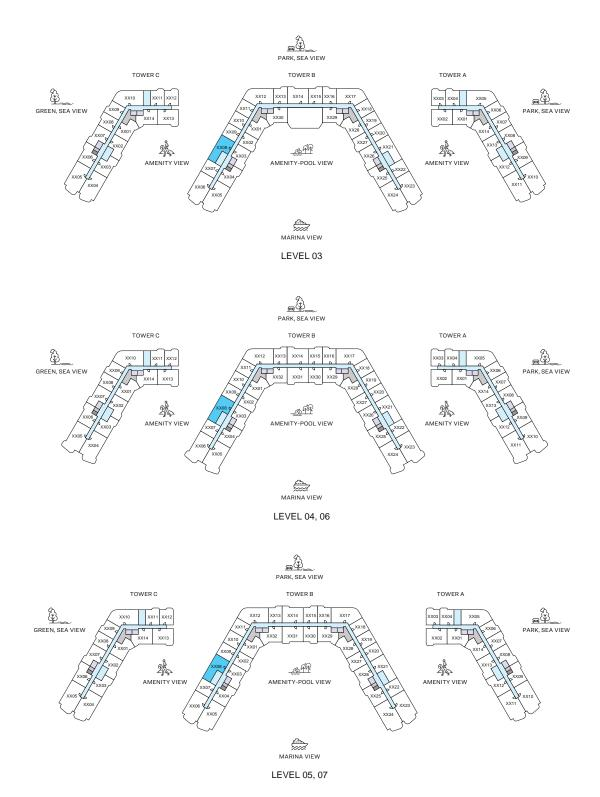
TYPE F
(with balcony)

TOTAL SALEABLE AREA SUITE = 796.31 SQ.FT. BALCONY = 44.02 SQ.FT. TOTAL = 840.34 SQ.FT. List of unit numbers with this unit plan:

VIEWS

Amenity B-321, B-421, B-521, B-621, B-721, B-821







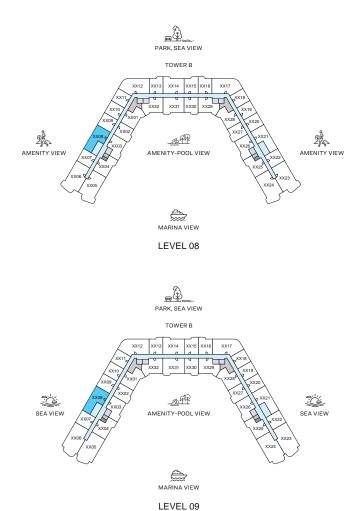
TYPE F
VARIANT 1
(with balcony)

TOTAL SALEABLE AREA SUITE = 796.31 SQ.FT. BALCONY = 44.02 SQ.FT. TOTAL = 840.34 SQ.FT. List of unit numbers with this unit plan:

VIEWS

B-308, B-408, B-508, B-608, B-708, B-808







TYPE F
VARIANT 1
(with balcony)

TOTAL SALEABLE AREA SUITE = 796.31 SQ.FT. BALCONY = 44.02 SQ.FT. TOTAL = 840.34 SQ.FT. List of unit numbers with this unit plan:

VIEWS

Amenity B-308, B-408, B-508, B-608, B-708, B-808

Sea View B-908





TYPE F
VARIANT 1
(with balcony)

TOTAL SALEABLE AREA SUITE = 796.31 SQ.FT. BALCONY = 44.02 SQ.FT. TOTAL = 840.34 SQ.FT. List of unit numbers with this unit plan:

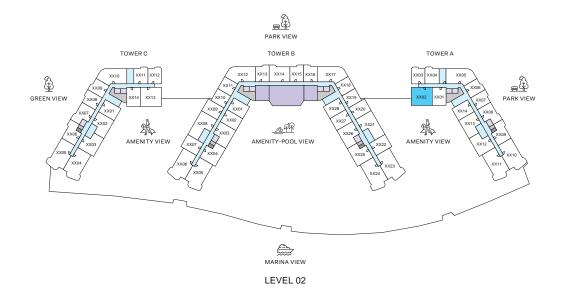
VIEWS

Amenity B-308, B-408, B-508, B-608, B-708, B-808

Sea View B-908









TYPE G

List of unit numbers with this unit plan:

VIEWS

Amenity A-202

TOTAL SALEABLE AREA
SUITE = 775.75 SQ.FT.
YARD = 173.30 SQ.FT.
TOTAL = 949.05 SQ.FT.





TYPE G

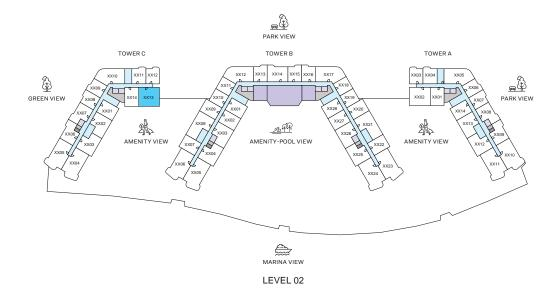
(with yard)

TOTAL SALEABLE AREA SUITE = 775.75 SQ.FT. YARD = 173.30 SQ.FT. TOTAL = 949.05 SQ.FT. List of unit numbers with this unit plan:

VIEWS

Amenity A-202







TYPE G VARIANT 1 (with yard)

TOTAL SALEABLE AREA SUITE = 775.75 SQ.FT. YARD = 173.30 SQ.FT. TOTAL = 949.05 SQ.FT. List of unit numbers with this unit plan:

VIEWS

Amenity C-213





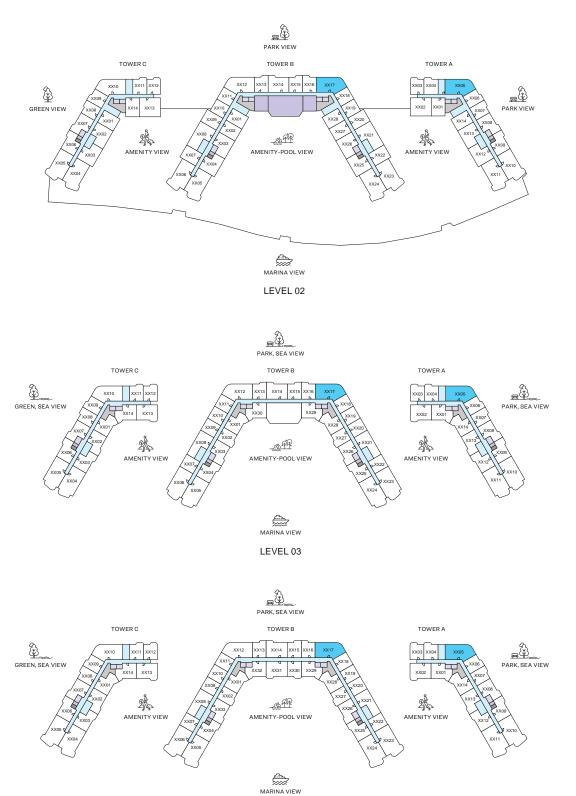
TYPE G VARIANT 1 (with yard)

TOTAL SALEABLE AREA SUITE = 775.75 SQ.FT. YARD = 173.30 SQ.FT. TOTAL = 949.05 SQ.FT. List of unit numbers with this unit plan:

VIEWS

Amenity C-213







TYPE H

(with powder room + balcony)

TOTAL SALEABLE AREA SUITE = 925.48 SQ.FT. BALCONY = 96.01 SQ.FT. TOTAL = 1,021.50 SQ.FT. List of unit numbers with this unit plan:

LEVEL 04, 06

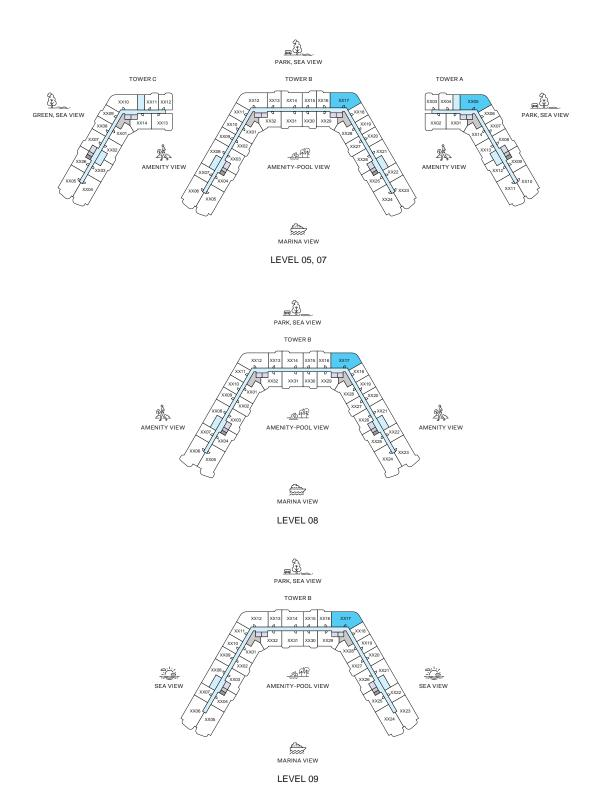
VIEWS

Park View A-205, B-217

Park, Sea View

A-305, B-317, A-405, B-417, A-505, B-517, A-605, B-617, A-705, B-717, B-817, B-917







TYPEH

(with powder room + balcony)

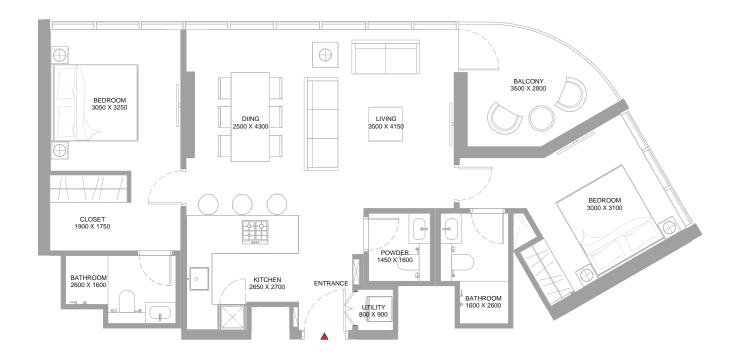
TOTAL SALEABLE AREA SUITE = 925.48 SQ.FT. BALCONY = 96.01 SQ.FT. TOTAL = 1,021.50 SQ.FT. List of unit numbers with this unit plan:

VIEWS

Park View A-205, B-217

Park, Sea View

A-305, B-317, A-405, B-417, A-505, B-517, A-605, B-617, A-705, B-717, B-817, B-917





TYPE H

(with powder room + balcony)

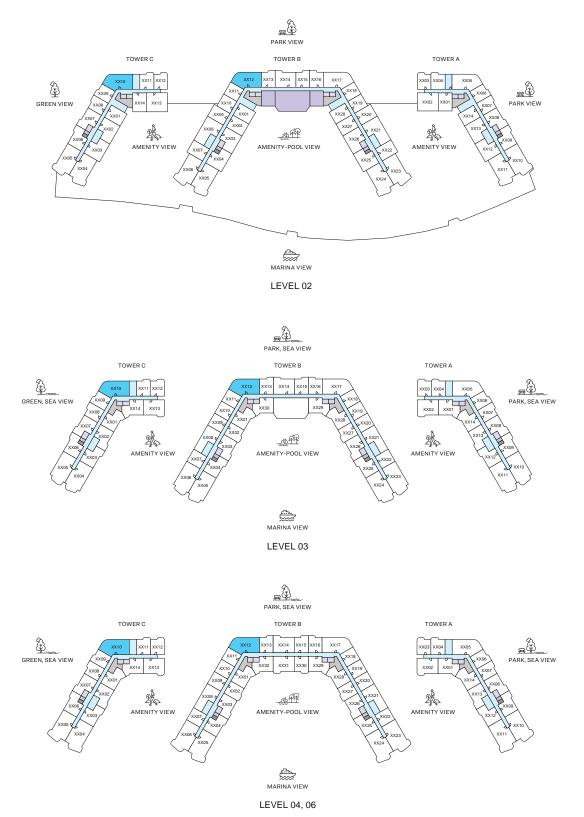
TOTAL SALEABLE AREA SUITE = 925.48 SQ.FT. BALCONY = 96.01 SQ.FT. TOTAL = 1,021.50 SQ.FT. List of unit numbers with this unit plan:

VIEWS

Park View A-205, B-217

Park, Sea View A-305, B-317, A-405, B-417, A-505, B-517, A-605, B-617, A-705, B-717, B-817, B-917







TYPE H VARIANT 1

(with powder room + balcony)

TOTAL SALEABLE AREA SUITE = 925.48 SQ.FT. BALCONY = 96.01 SQ.FT. TOTAL = 1,021.50 SQ.FT. List of unit numbers with this unit plan:

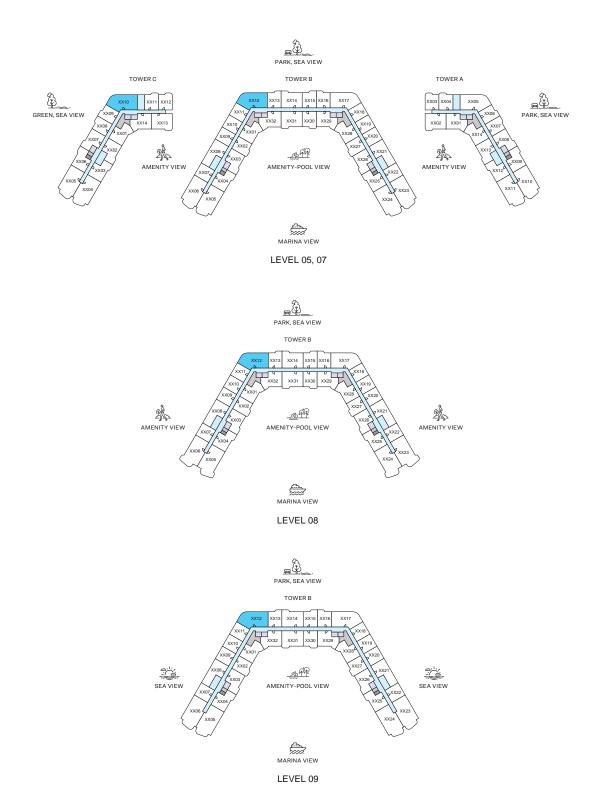
VIEWS

Park View B-212, C-210

Park, Sea View

B-312, C-310, B-412, C-410, B-512, C-510, B-612, C-610, B-712, C-710, B-812, B-912







TYPE H VARIANT 1

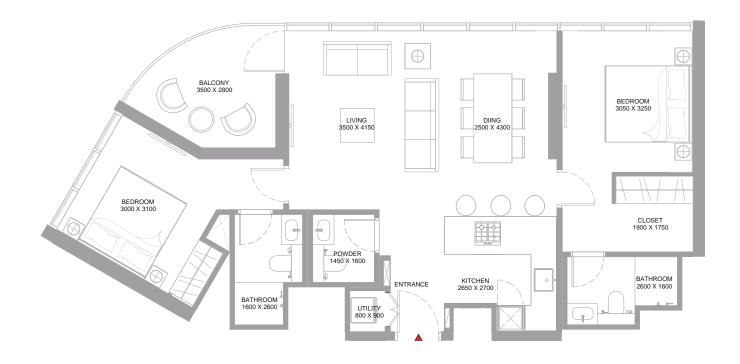
(with powder room + balcony)

TOTAL SALEABLE AREA SUITE = 925.48 SQ.FT. BALCONY = 96.01 SQ.FT. TOTAL = 1,021.50 SQ.FT. List of unit numbers with this unit plan:

VIEWS

Park View B-212, C-210

Park, Sea View B-312, C-310, B-412, C-410, B-512, C-510, B-612, C-610, B-712, C-710, B-812, B-912





TYPE H
VARIANT 1

(with powder room + balcony)

TOTAL SALEABLE AREA SUITE = 925.48 SQ.FT. BALCONY = 96.01 SQ.FT. TOTAL = 1,021.50 SQ.FT. List of unit numbers with this unit plan:

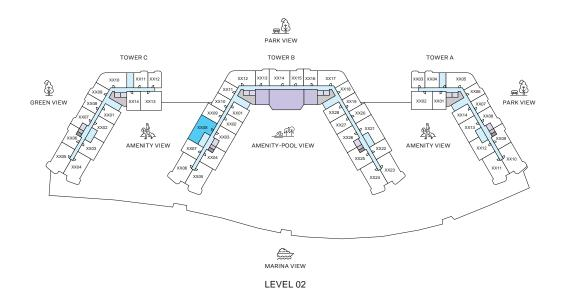
VIEWS

Park View B-212, C-210

Park, Sea View B-312, C-310, B-412, C-410, B-512, C-510, B-612, C-610, B-712, C-710, B-812, B-912









TYPE I (with yard)

List of unit numbers with this unit plan:

VIEWS

Amenity B-208





TYPE I (with yard)

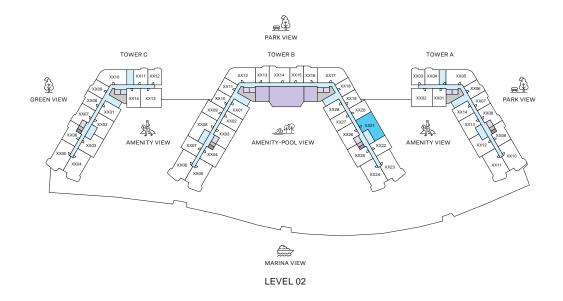
List of unit numbers with this unit plan:

VIEWS

Amenity B-208

TOTAL SALEABLE AREA SUITE = 839.91 SQ.FT. YARD = 231.85 SQ.FT. TOTAL = 1,071.76 SQ.FT.







TYPE I VARIANT 1 (with yard)

TOTAL SALEABLE AREA SUITE = 839.91 SQ.FT. YARD = 231.96T SQ.FT. TOTAL = 1,071.87 SQ.FT. List of unit numbers with this unit plan:

VIEWS

Amenity B-221



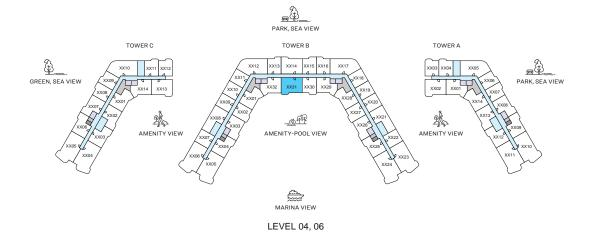


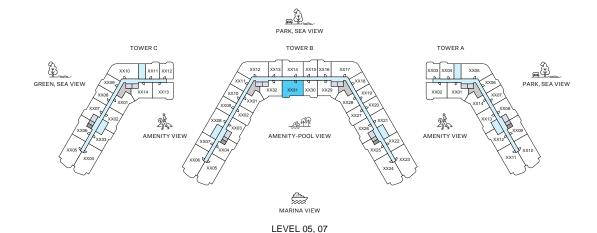
TYPE I VARIANT 1 (with yard)

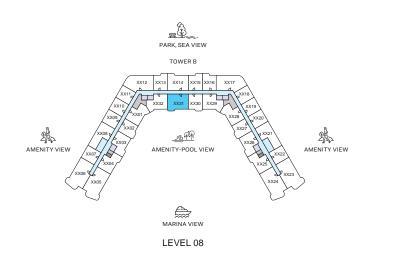
TOTAL SALEABLE AREA SUITE = 839.91 SQ.FT. YARD = 231.96T SQ.FT. TOTAL = 1,071.87 SQ.FT. List of unit numbers with this unit plan:

VIEWS
Amenity
B-221











TYPE N
(with balcony)

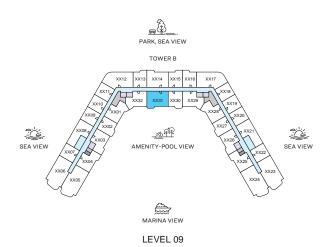
VIEWS

TOTAL SALEABLE AREA SUITE = 728.07 SQ.FT. BALCONY = 82.24 SQ.FT. TOTAL = 810.31 SQ.FT. Amenity, Pool, Marina View B-431, B-531, B-631, B-731, B-831, B-931

List of unit numbers with this unit plan:









TYPE N (with balcony)

TOTAL SALEABLE AREA SUITE = 728.07 SQ.FT. BALCONY = 82.24 SQ.FT. TOTAL = 810.31 SQ.FT. List of unit numbers with this unit plan:

VIEWS

Amenity, Pool, Marina View B-431, B-531, B-631, B-731, B-831, B-931





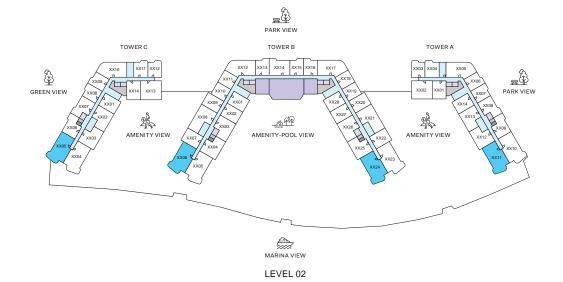
TYPE N
(with balcony)

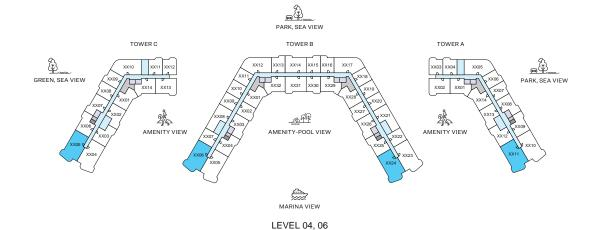
TOTAL SALEABLE AREA SUITE = 728.07 SQ.FT. BALCONY = 82.24 SQ.FT. TOTAL = 810.31 SQ.FT. List of unit numbers with this unit plan:

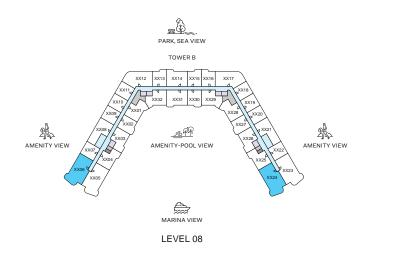
VIEWS

Amenity, Pool, Marina View B-431, B-531, B-631, B-731, B-831, B-931











(with powder room +balcony)

TOTAL SALEABLE AREA

SUITE RANGE = 1,075.64 - 1,076.82 SQ.FT. BALCONY RANGE = 145.21 - 152.74 SQ.FT. TOTAL RANGE = 1,220.84 - 1,229.56 SQ.FT. List of unit numbers with this unit plan:

VIEWS

Amenity A-211, B-206

Amenity, Marina View A-411, B-406, B-424, A-611, B-606, B-624, B-806, B-824

Amenity, Pool View B-224 Green View C-205

Green, Marina View C-405, C-605





(with powder room +balcony)

TOTAL SALEABLE AREA

SUITE RANGE = 1,075.64 - 1,076.82 SQ.FT. BALCONY RANGE = 145.21 - 152.74 SQ.FT. TOTAL RANGE = 1,220.84 - 1,229.56 SQ.FT. List of unit numbers with this unit plan:

VIEWS

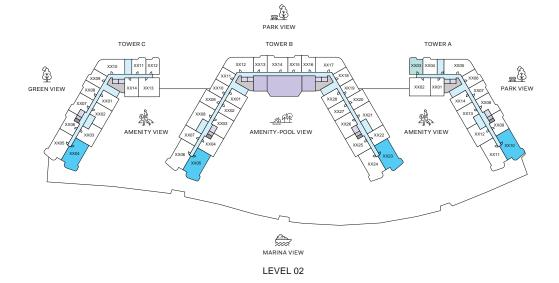
Amenity A-211, B-206

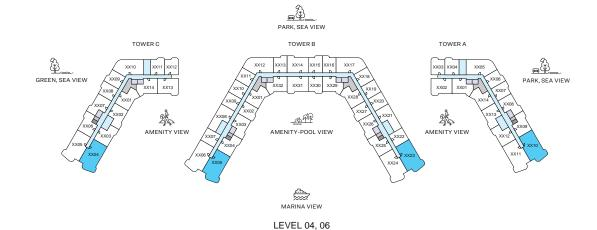
Amenity, Marina View A-411, B-406, B-424, A-611, B-606, B-624, B-806, B-824

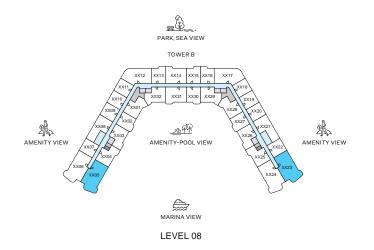
Amenity, Pool View B-224 Green View C-205

Green, Marina View C-405, C-605











(with powder room + balcony)

TOTAL SALEABLE AREA

SUITE RANGE = 1,074.78-1,076.82 SQ.FT. BALCONY RANGE = 145.21 - 152.74 SQ.FT. TOTAL RANGE = 1,220.84 - 1,229.56 SQ.FT. List of unit numbers with this unit plan:

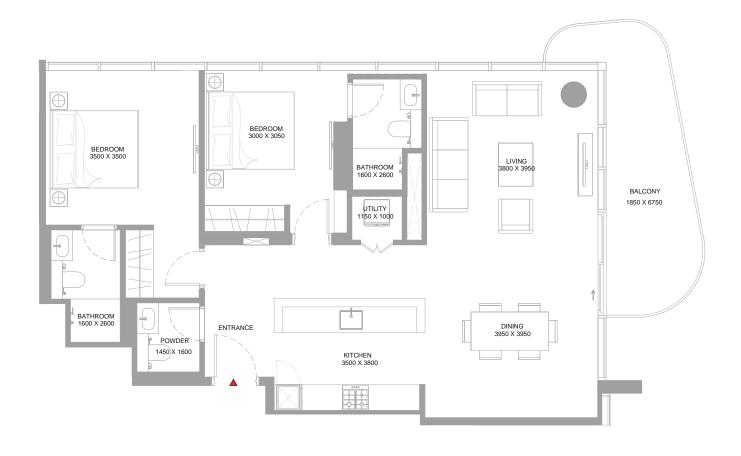
VIEWS

Amenity B-223, C-204

Amenity, Marina View B-405, B-423, C-404, B-605, B-623, C-604, B-805, B-823

Amenity, Pool View B-205 Park View A-210

Park, Marina View A-410, A-610





(with powder room + balcony)

TOTAL SALEABLE AREA

SUITE RANGE = 1,074.78-1,076.82 SQ.FT. BALCONY RANGE = 145.21 - 152.74 SQ.FT. TOTAL RANGE = 1,220.84 - 1,229.56 SQ.FT. List of unit numbers with this unit plan:

VIEWS

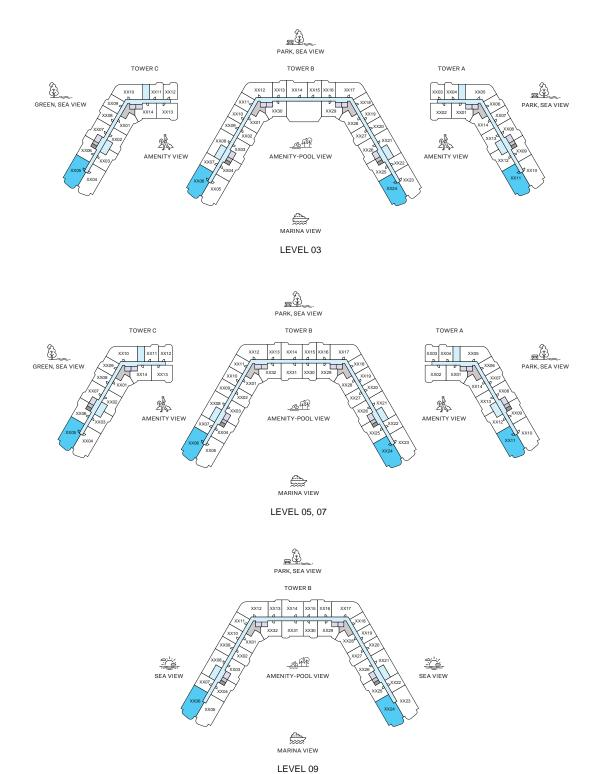
Amenity B-223, C-204

Amenity, Marina View B-405, B-423, C-404, B-605, B-623, C-604, B-805, B-823

Amenity, Pool View B-205 Park View A-210

Park, Marina View A-410, A-610







(with powder room + balcony)

TOTAL SALEABLE AREA

SUITE RANGE = 1,075.64 - 1,076.82 SQ.FT. BALCONY RANGE = 137.78 - 152.74 SQ.FT. TOTAL RANGE = 1,213.42 -1,229.56 SQ.FT.

List of unit numbers with this unit plan:

VIEWS

Amenity, Marina View A-511, A-711

Green, Marina View C-305, C-505, C-705

Marina View

A-311, B-306, B-324, B-506, B-524, B-706, B-724, B-906, B-924





(with powder room + balcony)

TOTAL SALEABLE AREA

SUITE RANGE = 1,075.64 - 1,076.82 SQ.FT. BALCONY RANGE = 137.78 - 152.74 SQ.FT. TOTAL RANGE = 1,213.42 -1,229.56 SQ.FT. List of unit numbers with this unit plan:

VIEWS

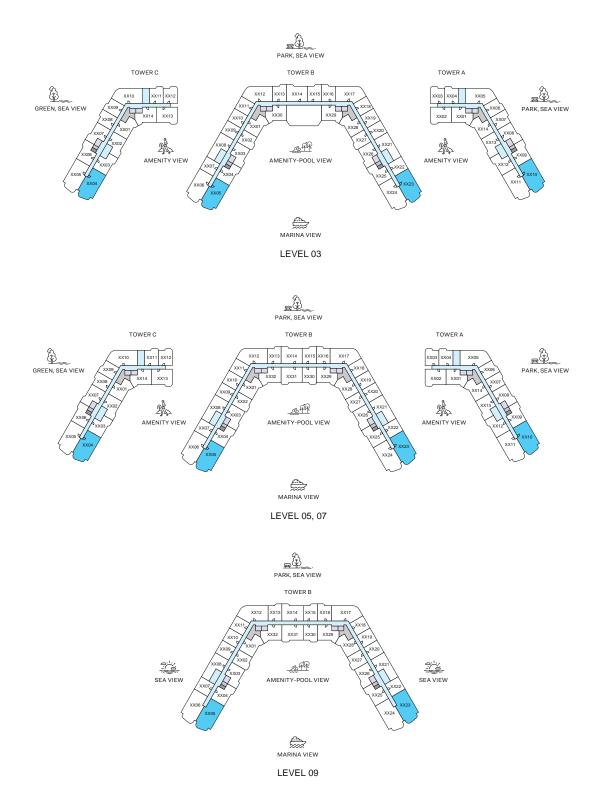
Amenity, Marina View A-511, A-711

Green, Marina View C-305, C-505, C-705

Marina View

A-311, B-306, B-324, B-506, B-524, B-706, B-724, B-906, B-924







(with balcony)

TOTAL SALEABLE AREA

SUITE RANGE = 1,074.78 - 1,076.82 SQ.FT. BALCONY RANGE = 137.78 - 152.74 SQ.FT. TOTAL RANGE = 1,212.55 - 1,229.56 SQ.FT. List of unit numbers with this unit plan:

VIEWS

B-305, B-323, C-304, B-505, B-523, C-504, B-705, B-723, C-704, B-905, B-923

Marina, Park, Sea View A-310

Park, Marina View A-510, A-710





(with balcony)

TOTAL SALEABLE AREA

SUITE RANGE = 1,074.78 - 1,076.82 SQ.FT. BALCONY RANGE = 137.78 - 152.74 SQ.FT. TOTAL RANGE = 1,212.55 - 1,229.56 SQ.FT. List of unit numbers with this unit plan:

VIEWS

Marina View

 $B\text{-}305, B\text{-}323, C\text{-}304, B\text{-}505, B\text{-}523, C\text{-}504, B\text{-}705, B\text{-}723, C\text{-}704, B\text{-}905, B\text{-}923}$

Marina, Park, Sea View A-310

Park, Marina View A-510, A-710





PRINCIPAL PARTNER TO





SOBHA

