



Tilal Al Ghaf

Masterplan



Recreational Lagoon

- Sandy Beaches
- Beach Cabanas
- * Beach Volleyball
- Water Sports

Parks

- □ Central Park
- \$ 18km Walking & Cycling Trails
- **•** Table Tennis
- Tennis Court

- **III** Indoor & Outdoor Gym
- Basketball Court
- Outdoor Cinema
- 🙎 Skate Park

Children's Play Areas

- **%** Water Splash Park
- Swimming Pools
- Trampoline Parks

Amenities

- International School
- Beach Restaurants & Cafés
- BBQ Stations

- Daycare
- Holistic Healthcare Facility
- Mosques

Feel the Energy of Aura Gardens



Aura Gardens Masterplan





Gated Community





Centre



Cycling & Jogging Track





Kid's Play Area



Adult's Swimming Pool



6

Kid's Swimming Pool





Outdoor Fitness



Lawn Area



9

2 Minute Walk to International School & Community Centre





Parks & Green Open Space



2 Minute Walk to Recreational Lagoon & Central Park





Mosque
























Sky Suite Options for 4 bedroom twin villas



Option 1 Guest Suite

Your optional guest suite with en-suite offers extra space accessed by a dedicated staircase. Privacy is created at this roof top haven which offers access to a pleasant roof terrace with vistas of the community.



Option 2 Entertain Suite

Design the perfect rooftop spot to entertain guests.
Choose from a selection of open-to-nature or more enclosed designs with glass and wall features. There is also the option of adding a solid roof or pergola structure that can be open to the stars.

Floorplan

4 Bedroom Twin Villa Type A & Type B + Sky Suite

BESPOKE LIVING

Select from the below options

- Ground Floor Layout Option 1 or Option 2
- Sky Suite Live or Entertain

 Unit Area
 283 sq.m / 3,045 sq.ft

 Roof Terrace
 34 sq.m / 366 sq.ft

 Total Area
 317 sq.m / 3,411 sq.ft



Ground Floor



123.34 sq.m / 1,328 sq.ft

Option 2



123.34 sq.m / 1,328 sq.ft

First Floor



112.24 sq.m / 1,208 sq.ft

Sky Suite

Option 1 – Live



	47.26 sq.m / 509 sq.ft
Terrace	34.03 sq.m / 366 sq.ft

Option 2 – Entertain



errace	34.03 sq.m / 366 sq.ft
	47.26 sq.m / 509 sq.ft















Ample Storage Spaces on Ground & 1st Floors





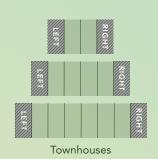






4 Bedroom Townhouse - Type A & Type B

Unit Area 229.5 sq.m / 2,470 sq.ft



Ground Floor

Left Corner Townhouse



First Floor



Ground Floor

Right Corner Townhouse




First Floor



3 Bedroom Townhouse - Type A & Type B

Unit Area 202.1 s

202.1 sq.m / 2,175 sq.ft

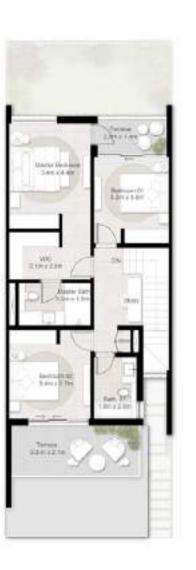


Ground Floor

Left Middle Townhouse



First Floor



Ground Floor

Right Middle Townhouse



First Floor

