EMAAR SOUTH

FLOOR PLAN

EMAAR

EMAAR SOUTH

LANA 4 BEDROOM

UNIT	TOTAL AREA	
4 PLEX - TH01	2708.41 SQFT	251.62 SQM
SUITE AREA	2224.58 SQFT	206.67 SQM
GARAGE AREA	363.07 SQFT	33.73 SQM
BALCONY/TERRACE AREA	120.77 SQFT	11.22 SQM

KEY PLAN









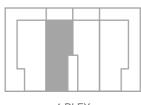
GROUND FLOOR

EMAAR SOUTH

LANA 3 BEDROOM

UNIT	TOTAL AREA	
4 PLEX - TH02	2417.79 SQFT	224.62 SQM
SUITE AREA	1983.14 SQFT	184.24 SQM
GARAGE AREA	363.07 SQFT	33.73 SQM
BALCONY/TERRACE AREA	71.58 SQFT	6.65 SQM

KEY PLAN

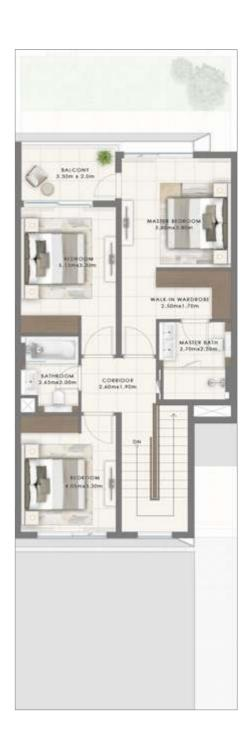


4 PLEX









FIRST FLOOR

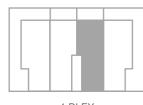


EMAAR SOUTH

LANA 3 BEDROOM

UNIT	TOTAL AREA		
4 PLEX - TH03	2417.79 SQFT	224.62 SQM	
SUITE AREA	1983.14 SQFT	184.24 SQM	
GARAGE AREA	363.07 SQFT	33.73 SQM	
BALCONY/TERRACE AREA	71.58 SQFT	6.65 SQM	

KEY PLAN



4 PLEX





GROUND FLOOR



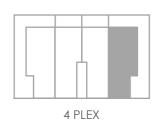


EMAAR SOUTH

LANA 4 BEDROOM

UNIT	TOTAL AREA		
4 PLEX - TH04	2708.41 SQFT	251.62 SQM	
SUITE AREA	2224.58 SQFT	206.67 SQM	
GARAGE AREA	363.07 SQFT	33.73 SQM	
BALCONY/TERRACE AREA	120.77 SQFT	11.22 SQM	

KEY PLAN

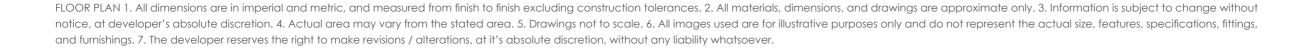








GROUND FLOOR



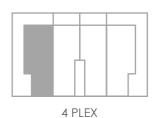


EMAAR SOUTH

ADA 4 BEDROOM

UNIT	TOTAL AREA		
4 PLEX - TH01	2766.86 SQFT	257.05 SQM	
SUITE AREA	2223.18 SQFT	206.54 SQM	
GARAGE AREA	422.48 SQFT	39.25 SQM	
BALCONY/TERRACE AREA	121.20 SQFT	11.26 SQM	

KEY PLAN










GROUND FLOOR

EMAAR SOUTH

ADA 3 BEDROOM

UNIT	TOTAL AREA		
4 PLEX - TH02	2450.40 SQFT	227.65 SQM	
SUITE AREA	1983.68 SQFT	184.29 SQM	
GARAGE AREA	395.25 SQFT	36.72 SQM	
BALCONY/TERRACE AREA	71.47 SQFT	6.64 SQM	

KEY PLAN



4 PLEX





GROUND FLOOR



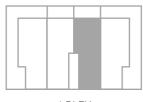


EMAAR SOUTH

ADA 3 BEDROOM

UNIT	TOTAL AREA		
4 PLEX - TH03	2450.40 SQFT	227.65 SQM	
SUITE AREA	1983.68 SQFT	184.29 SQM	
GARAGE AREA	395.25 SQFT	36.72 SQM	
BALCONY/TERRACE AREA	71.47 SQFT	6.64 SQM	

KEY PLAN



4 PLEX





GROUND FLOOR



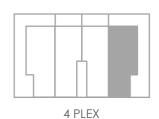


EMAAR SOUTH

ADA 4 BEDROOM

UNIT	TOTAL AREA		
4 PLEX - TH04	2766.86 SQFT	257.05 SQM	
SUITE AREA	2223.18 SQFT	206.54 SQM	
GARAGE AREA	422.48 SQFT	39.25 SQM	
BALCONY/TERRACE AREA	121.20 SQFT	11.26 SQM	

KEY PLAN









GROUND FLOOR