

FLOOR PLAN

EMAAR



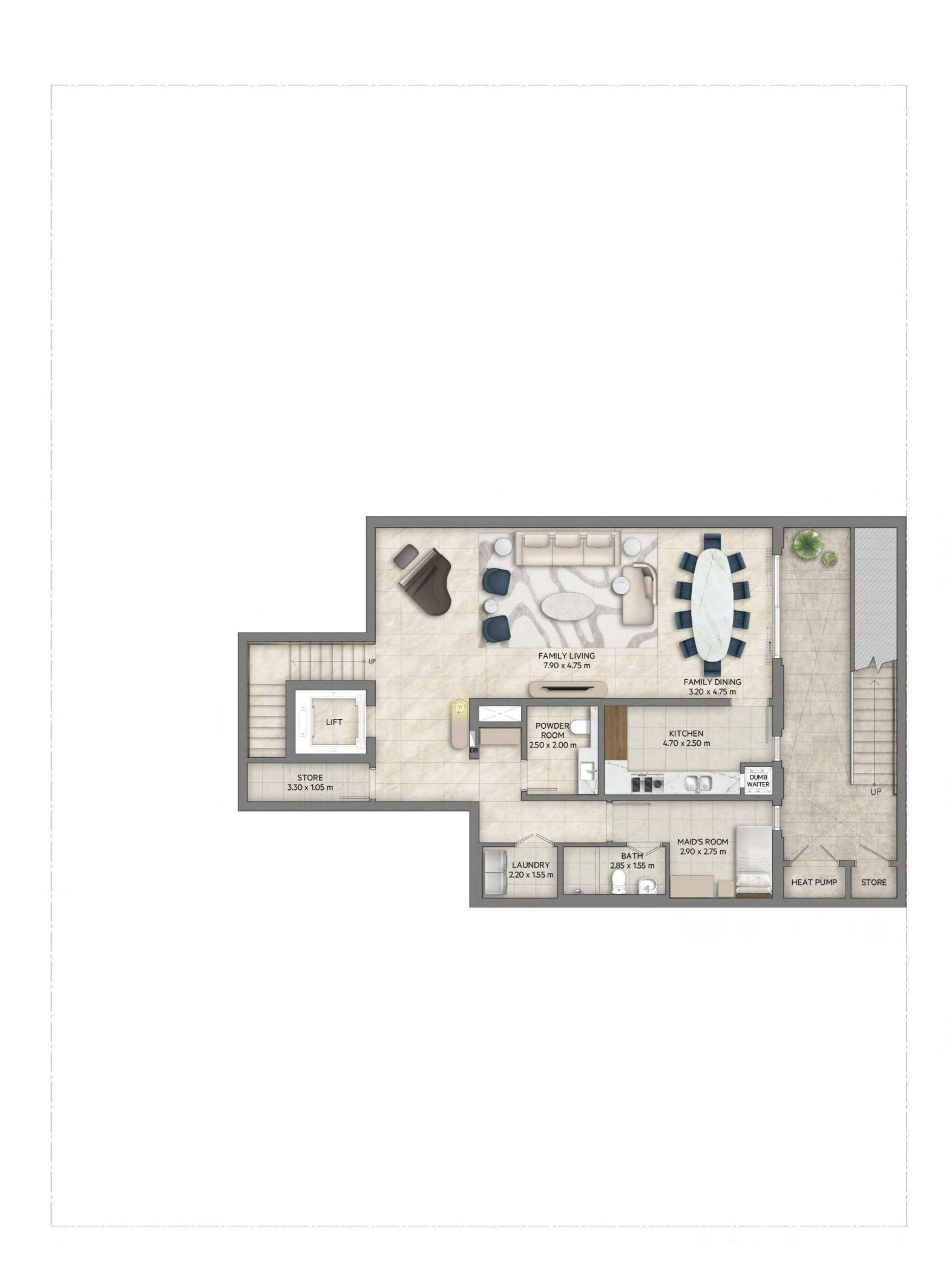
CLASSIC

BASEMENT	1534.39	SQ.FT.	142.55	SQ.M.
GROUND FLOOR	2430.06	SQ.FT.	225.76	SQ.M.
FIRST FLOOR	2157.73	SQ.FT.	200.46	SQ.M.
TERRACES / BALCONIES	475.33	SQ.FT.	44.16	SQ.M.
CARPORT AREA	703.64	SQ.FT.	65.37	SQ.M.
TOTAL AREA	7,301.15	SQ.FT.	678.30	SQ.M.





KEY PLAN








BASEMENT GROUND FLOOR FIRST FLOOR



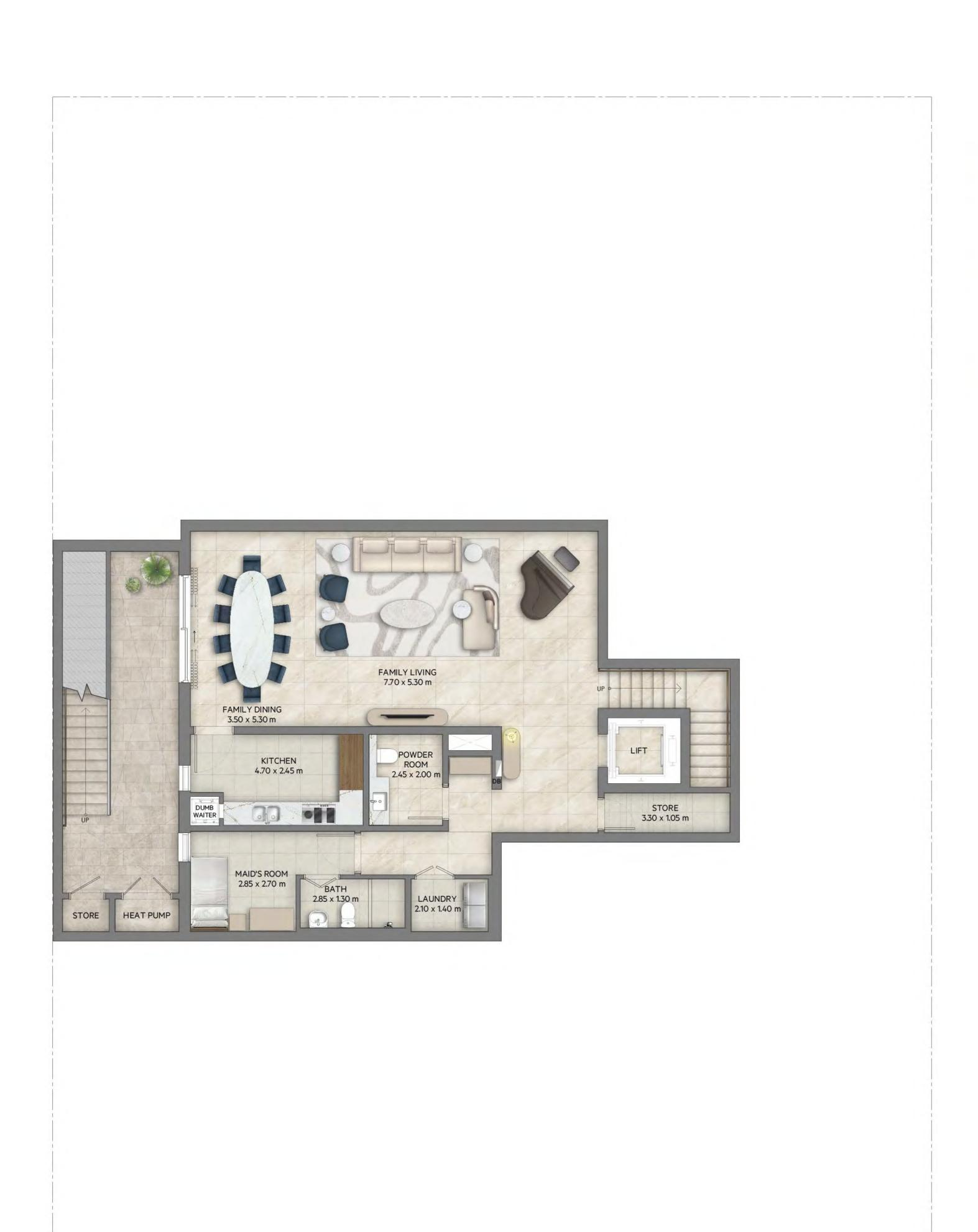
CHAMFER

	BASEMENT	1,605.54	SQ.FT.	149.16	SQ.M.
	GROUND FLOOR	2,326.51	SQ.FT.	216.14	SQ.M.
	FIRST FLOOR	2,057.95	SQ.FT.	191.19	SQ.M.
Т	ERRACES / BALCONIES	572.53	SQ.FT.	53.19	SQ.M.
	CARPORT AREA	706.33	SQ.FT.	65.62	SQ.M.
	TOTAL AREA	7,268.86	SQ.FT.	675.30	SQ.M.













BASEMENT GROUND FLOOR FIRST FLOOR



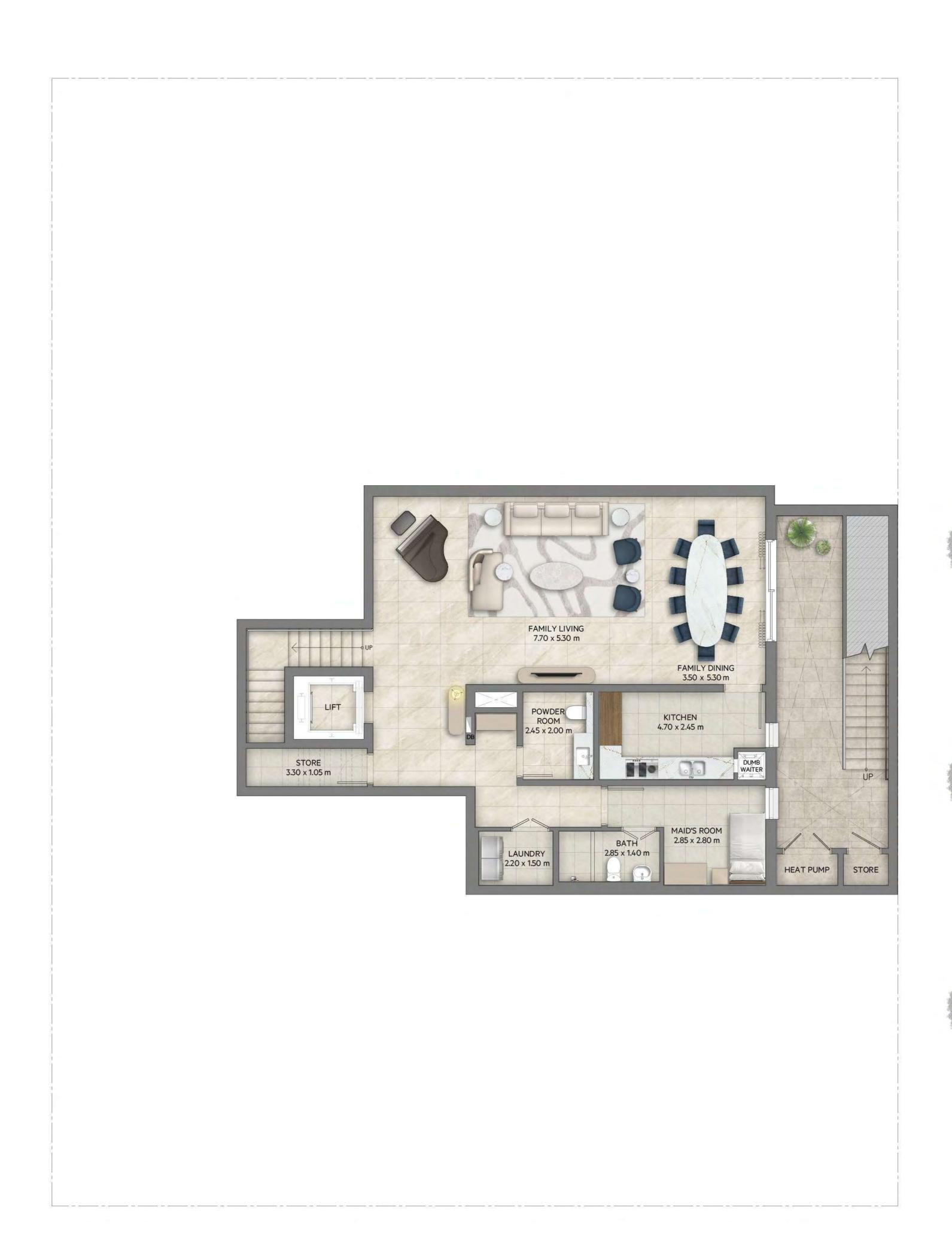
CONTEMPORARY

BASEMENT	1,615.12	SQ.FT.	150.05	SQ.M.
GROUND FLOOR	2,312.73	SQ.FT.	214.86	SQ.M.
FIRST FLOOR	2,043.42	SQ.FT.	189.84	SQ.M.
TERRACES / BALCONIES	621.94	SQ.FT.	57.78	SQ.M.
CARPORT AREA	703.64	SQ.FT.	65.37	SQ.M.
TOTAL AREA	7,296.85	SQ.FT.	677.90	SQ.M.













BASEMENT GROUND FLOOR FIRST FLOOR



5 BEDROOMCONTEMPORARY

GROUND FLOOR	2,823.47	SQ.FT.	262.31	SQ.M.
FIRST FLOOR	2,754.59	SQ.FT.	255.91	SQ.M.
ROOF FLOOR	683.18	SQ.FT.	63.47	SQ.M.
TERRACES / BALCONIES	1,171.33	SQ.FT.	108.82	SQ.M.
CARPORT AREA	615.05	SQ.FT.	57.14	SQ.M.
TOTAL AREA	8,047.63	SQ.FT.	747.65	SQ.M.









GROUND FLOOR ROOF PLAN



5 BEDROOMCHAMFER

GROUND FLOOR	2,872.78	SQ.FT.	266.89	SQ.M.
FIRST FLOOR	2,742.32	SQ.FT.	254.77	SQ.M.
ROOF FLOOR	685.45	SQ.FT.	63.68	SQ.M.
TERRACES / BALCONIES	1,012.56	SQ.FT.	94.07	SQ.M.
CARPORT AREA	609.24	SQ.FT.	56.60	SQ.M.
TOTAL AREA	7,922.34	SQ.FT.	736.01	SQ.M.









GROUND FLOOR ROOF PLAN





CLASSIC

BASEMENT	2,081.20	SQ.FT.	193.35	SQ.M.
GROUND FLOOR	2,889.57	SQ.FT.	268.45	SQ.M.
FIRST FLOOR	2,743.93	SQ.FT.	254.92	SQ.M.
ROOF FLOOR	619.35	SQ.FT.	57.54	SQ.M.
TERRACES / BALCONIES	1,369.38	SQ.FT.	127.22	SQ.M.
CARPORT AREA	659.40	SQ.FT.	61.26	SQ.M.
TOTAL AREA	10,362.84	SQ.FT.	962.74	SQ.M.



















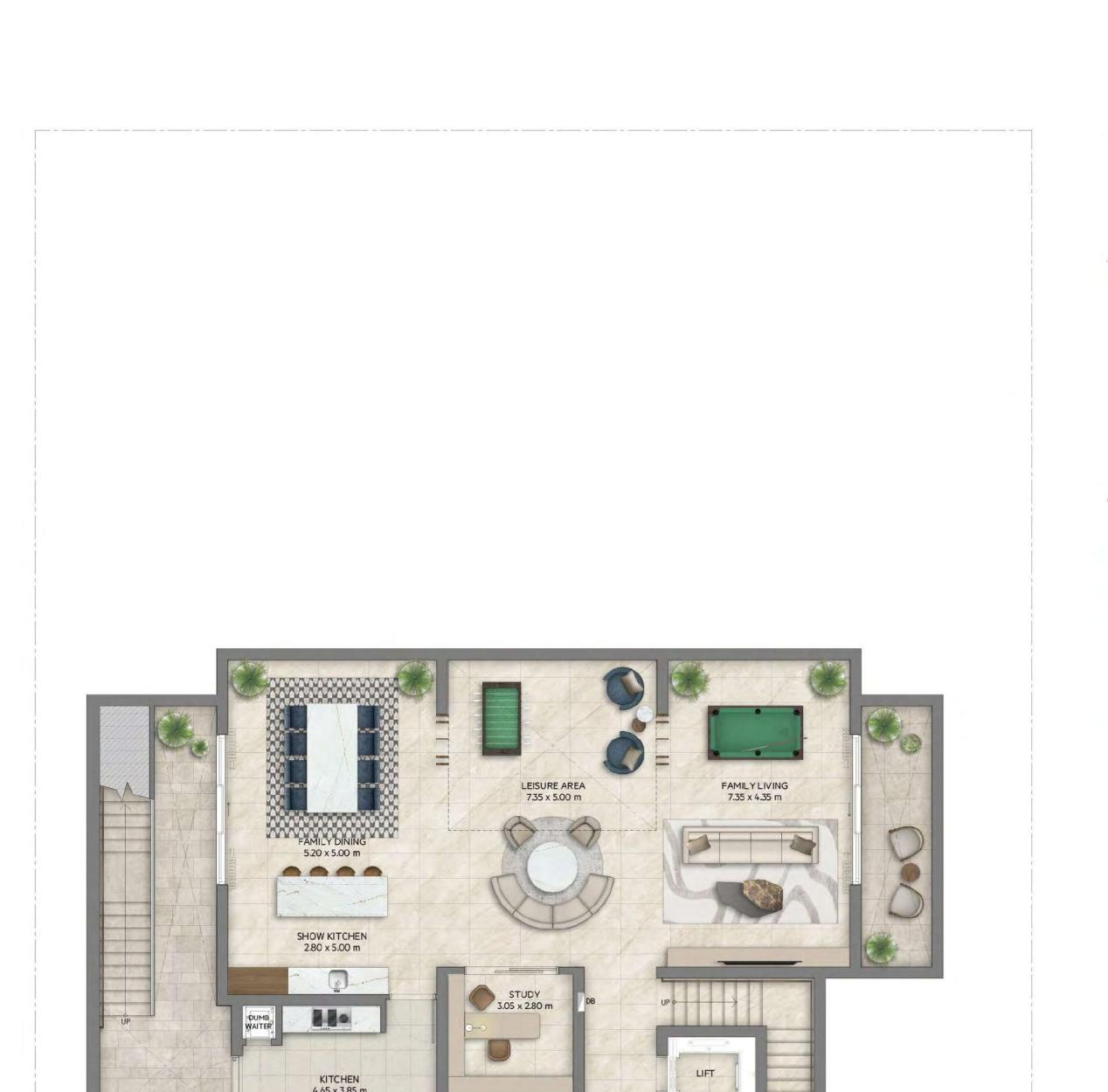
CHAMFER

BASEMENT	2,085.72	SQ.FT.	193.77	SQ.M.
GROUND FLOOR	2,849.74	SQ.FT.	264.75	SQ.M.
FIRST FLOOR	2,750.82	SQ.FT.	255.56	SQ.M.
ROOF FLOOR	713.11	SQ.FT.	66.25	SQ.M.
TERRACES / BALCONIES	1,353.02	SQ.FT.	125.70	SQ.M.
CARPORT AREA	641.64	SQ.FT.	59.61	SQ.M.
TOTAL AREA	10,394.05	SQ.FT.	965.64	SQ.M.





KEY PLAN













CONTEMPORARY

BASEMENT	2,085.72	SQ.FT.	193.77	SQ.M.
GROUND FLOOR	2,836.07	SQ.FT.	263.48	SQ.M.
FIRST FLOOR	2,743.18	SQ.FT.	254.85	SQ.M.
ROOF FLOOR	623.12	SQ.FT.	57.89	SQ.M.
TERRACES / BALCONIES	1,332.89	SQ.FT.	123.83	SQ.M.
CARPORT AREA	689.64	SQ.FT.	64.07	SQ.M.
TOTAL AREA	10,310.63	SQ.FT.	957.89	SQ.M.

















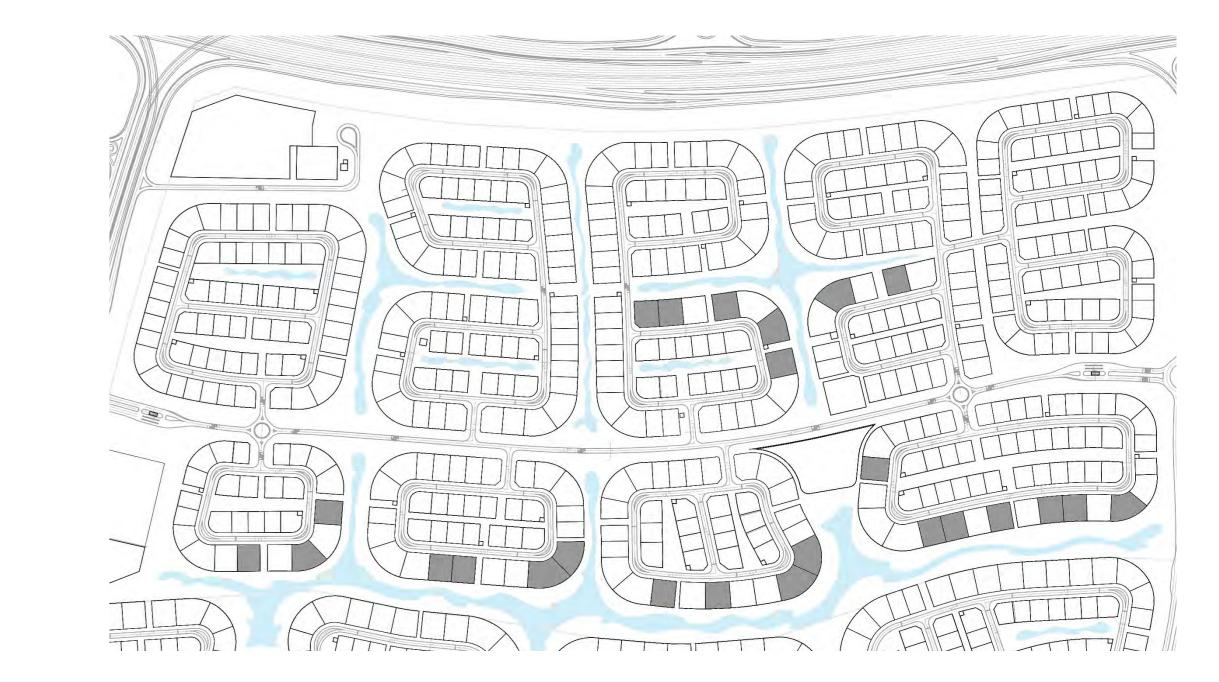


CONTEMPORARY

BASEMENT	2,818.63	SQ.FT.	261.86	SQ.M.
GROUND FLOOR	3,464.58	SQ.FT.	321.87	SQ.M.
FIRST FLOOR	3,245.85	SQ.FT.	301.55	SQ.M.
ROOF FLOOR	623.66	SQ.FT.	57.94	SQ.M.
TERRACES / BALCONIES	1,926.20	SQ.FT.	178.95	SQ.M.
CARPORT AREA	698.15	SQ.FT.	64.86	SQ.M.
TOTAL AREA	12,777.07	SQ.FT.	1,187.03	SQ.M.

















CHAMFER

BASEMENT	2,810.78	SQ.FT.	261.13	SQ.M.
GROUND FLOOR	3,518.72	SQ.FT.	326.90	SQ.M.
FIRST FLOOR	3,256.83	SQ.FT.	302.57	SQ.M.
ROOF FLOOR	694.59	SQ.FT.	64.53	SQ.M.
TERRACES / BALCONIES	1,990.25	SQ.FT.	184.90	SQ.M.
CARPORT AREA	687.60	SQ.FT.	63.88	SQ.M.
TOTAL AREA	12,958.77	SQ.FT.	1,203.91	SQ.M.





KEY PLAI

